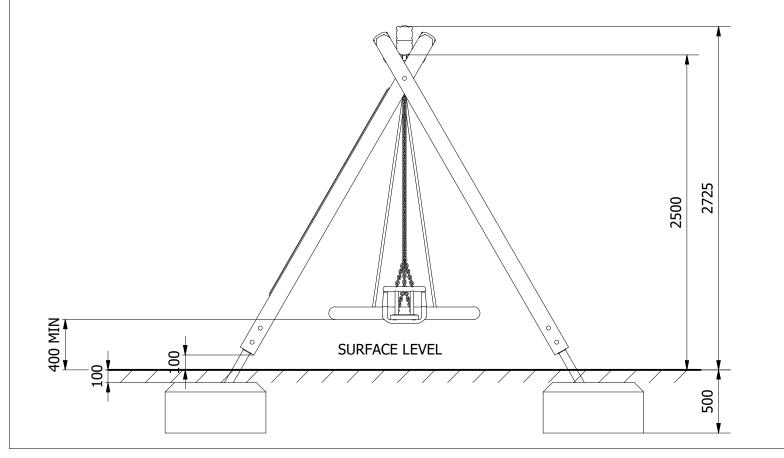
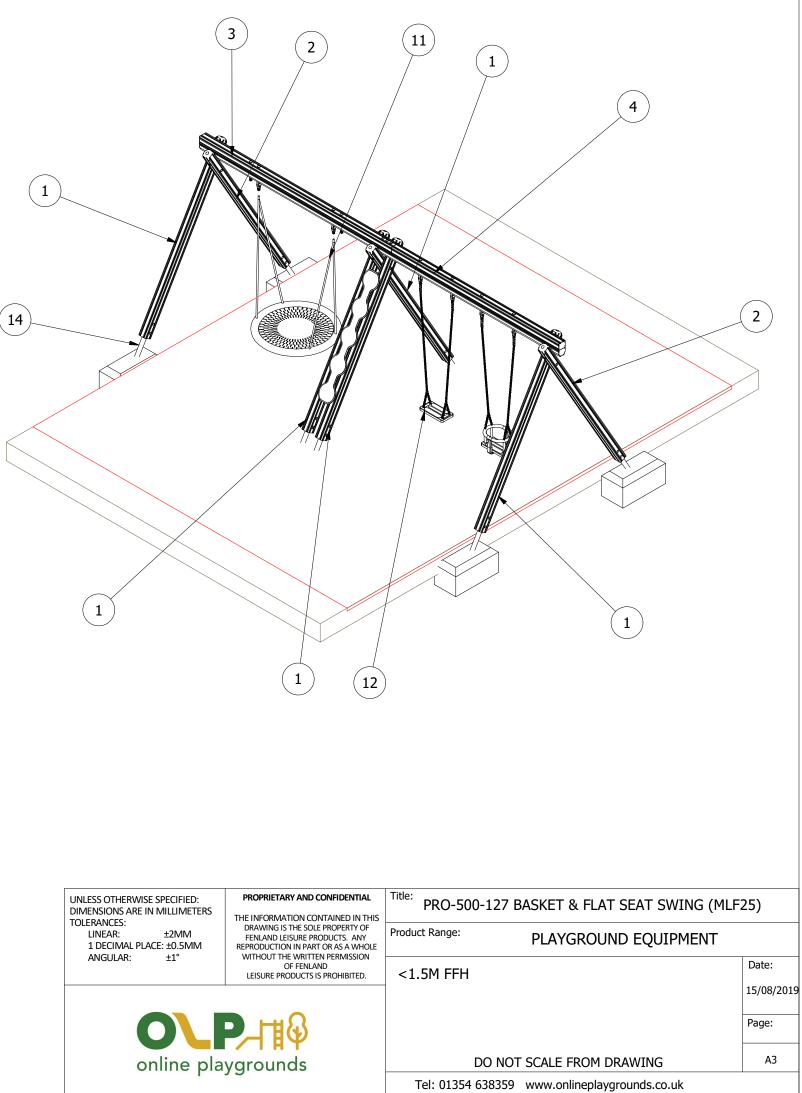
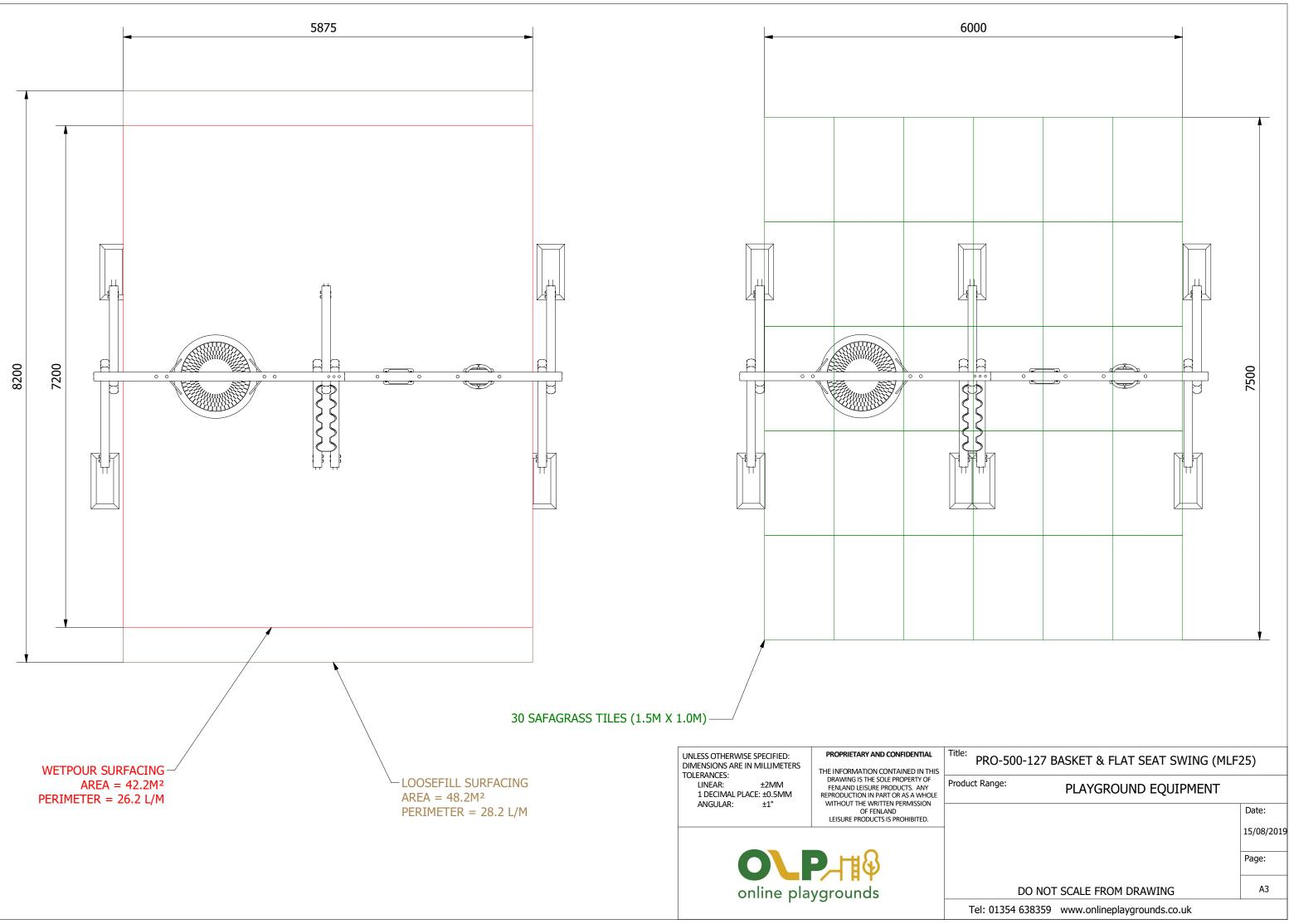
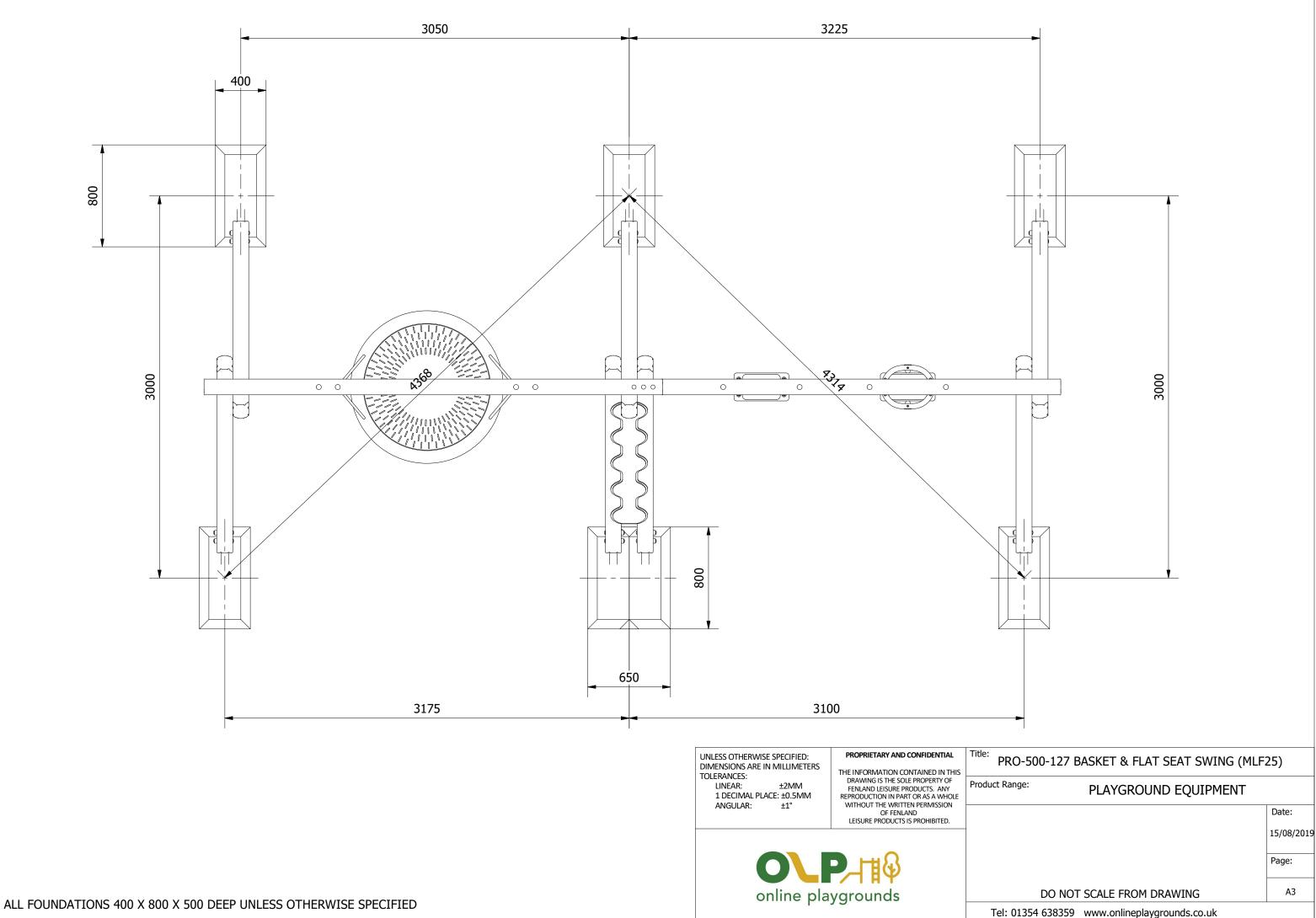
	PARTS LIST						
ITEM	QTY	PART NUMBER	DESCRIPTION	STOCK NUMBER			
1	5	TB-200-595	2900 x 125 Safalog	COMTIMSAF0001			
2	2	TB-200-596	2900 x 125 Safalog	COMTIMSAF0001			
3	1	TB-200-597	2 X 3.6M X 125MM SAFALOG (BONDED)	COMTIMSAF0001			
4	1	TB-200-598	2 X 3.425M X 125MM SAFALOG (BONDED)	COMTIMSAF0001			
5	1	PE-400-083	SWING LEG COVER	COMPOL0007			
6	1	SWC4 FLAT	SWING CHAIN	SUBSWISTR0001			
7	1	SWC4 CRADLE	SWING CHAIN	COMSWISTRA0006			
8	2	SW42 SWING FITTING	UNIVERSAL SWING FITTING	COMSWIHAN0007			
9	2	SW8 SECURITY BOLT	SECURITY BOLT	COMSWIHAN0009			
10	4	SW29 SWING FITTING	UNIVERSAL SWING FITTING	SUBSW29			
11	1	BASKET SEAT	1000 STOCK BASKET SWING	COMSWISEA0007			
12	1	FLAT SWING SEAT	LARGE SWING SEAT	COMSWISEA0001			
13	1	CRADLE SWING SEAT	SW22 CRADLE SEAT	COMSWISEA0004			
14	7	ART. 1500 1000 GROUND POST	GROUND SHOE	COMSTEMIS0020			
15	14	M12 X 150 COACH BOLT	M10 X 150 (DIN 603)	COMHARSTA0013			
16	7	M12 X 180 COACH SCREW	M12 X 180 COACH SCREW	COMSTASCR180			
17	3	M12 X 220 COACH BOLT	M12 X 220 (DIN 603)	COMA2CBM12X220			
18	2	M12 X 240 COACH BOLT	M12 x 240 (DIN 603)	COMA2CBM12X240			
19	1	M12 X 430 T-BAR	430MM THREADED BAR	COMHARTHRSTA001			
20	32	M12 WASHER	M12 WASHER (DIN 125)	COMA2FWM12			
21	25	M12 NYLOC NUT	M12 NYLOC NUT (DIN 985)	COMA2NNM12			
22	4	M16 WASHER	M16 WASHER (DIN 125)	COMA2FWM16			
23	4	M16 NYLOC NUT	M16 NYLOC NUT (DIN 985)	COMA2NNM16			
24	12	30MM BOLT COVER	30MM BLACK CAP	COMPLACAP0001			
25	8	38MM BOLT COVER	38MM CAP	COMPLACAP0016			
26	16	2 PART CAP (BLACK)	TWO PART CAP	COMPLACAP0028			
27	7	400 x 800 x 400	0.128M ³ CONCRETE FOUNDATION				



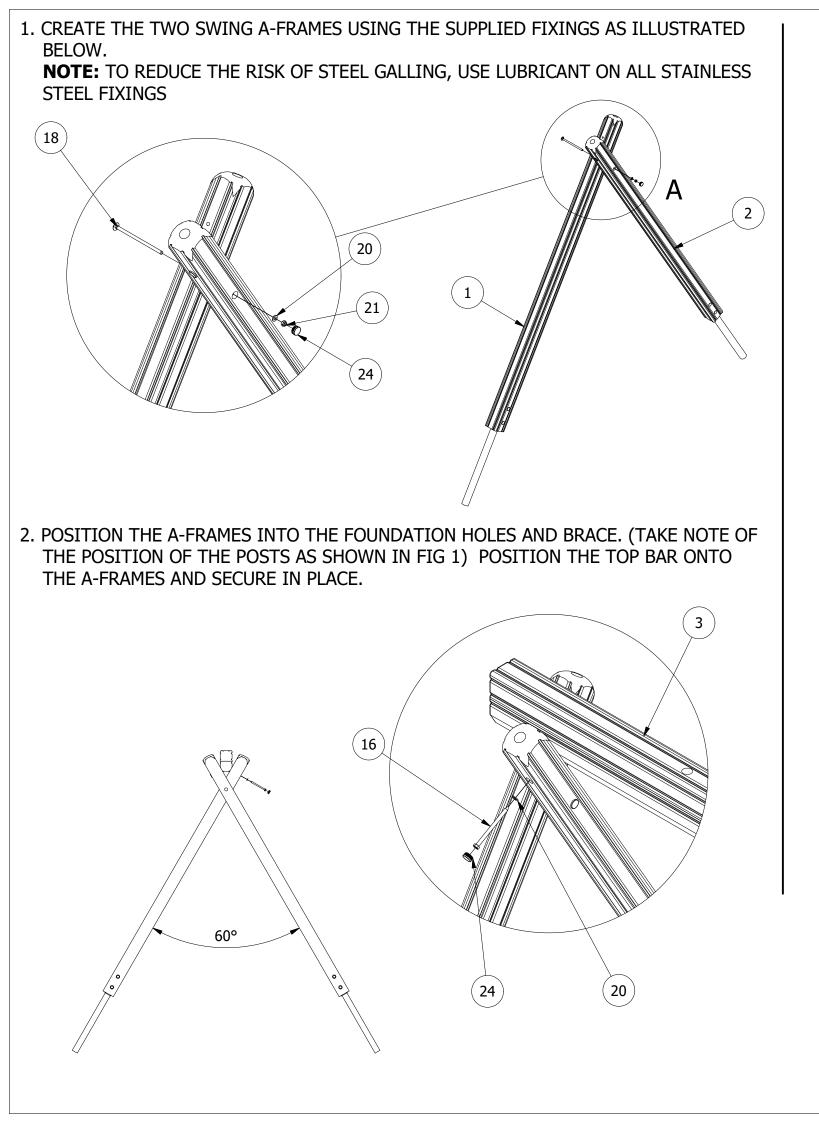


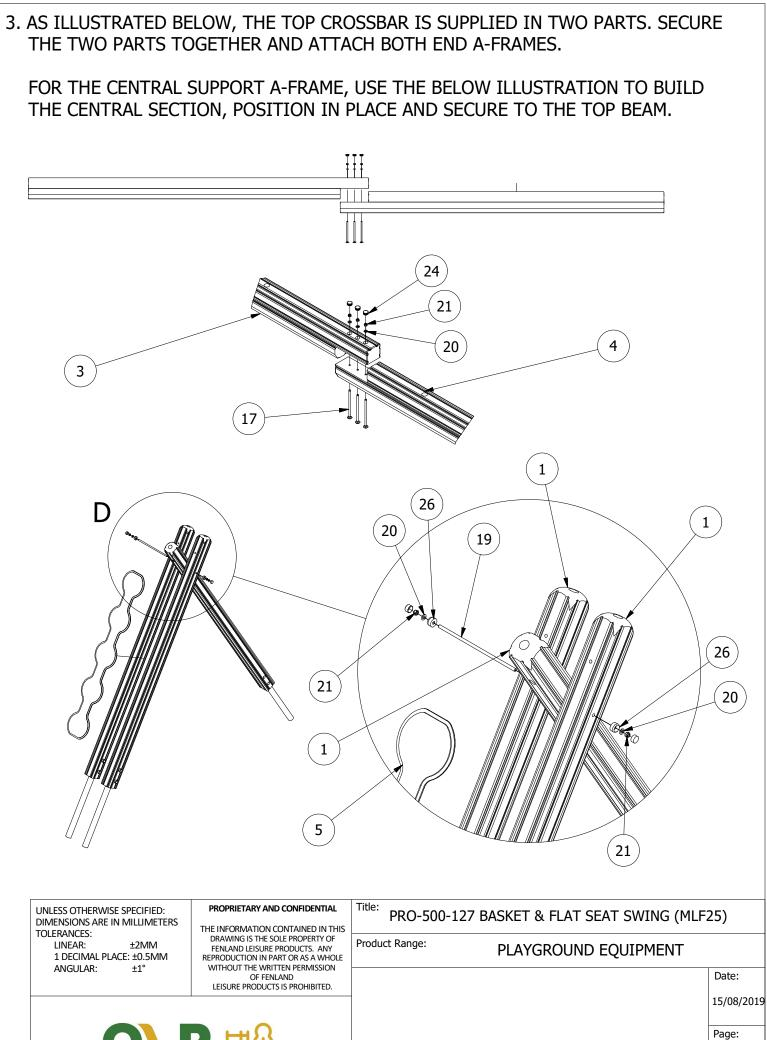
UNLESS OTHERWISE SPECIFIED: DIMENSIONS ARE IN MILLIMETERS TOLERANCES: LINEAR: ±2MM 1 DECIMAL PLACE: ±0.5MM	PROPRIETARY AND CONFIDENTIAL THE INFORMATION CONTAINED IN THIS DRAWING IS THE SOLE PROPERTY OF FENLAND LEISURE PRODUCTS. ANY REPRODUCTION IN PART OR AS A WHOLE WITHOUT THE WRITTEN PERMISSION OF FENLAND LEISURE PRODUCTS IS PROHIBITED.	Title: F			
ANGULAR: ±1°		<1.5			





Tel: 01354 638359 www.onlineplaygrounds.co.uk



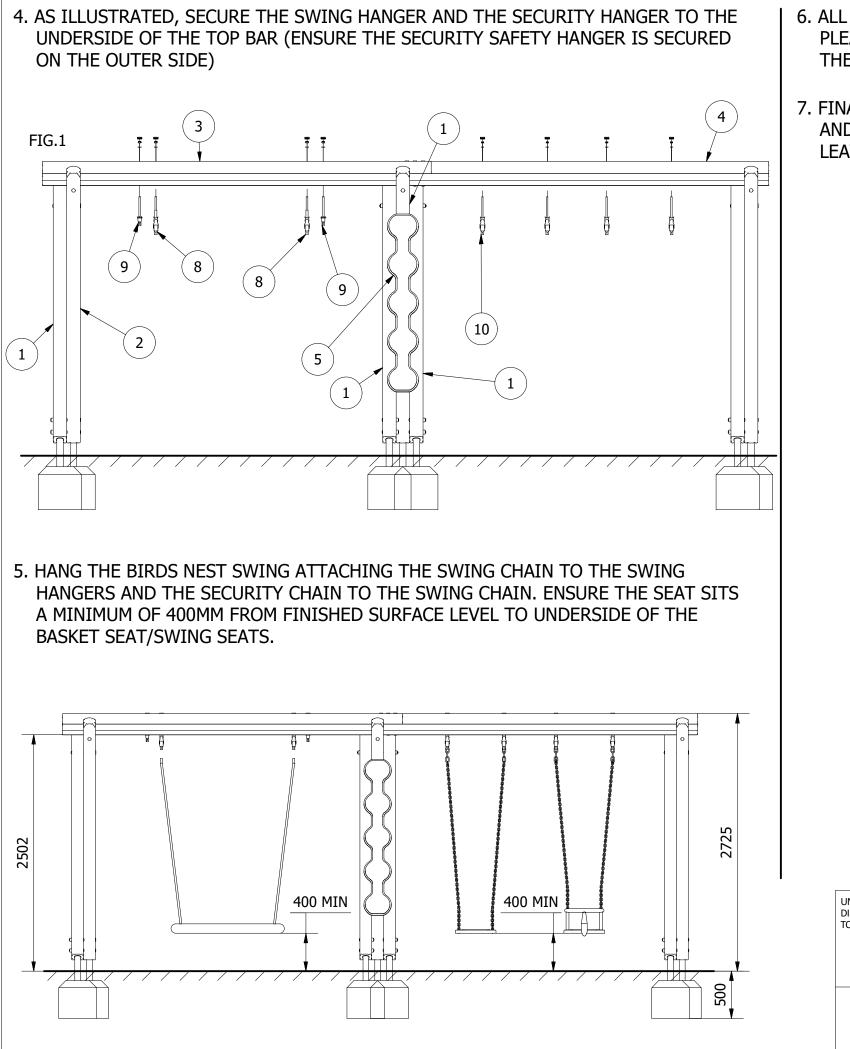




DO NOT SCALE FROM DRAWING	כ

A3

Tel: 01354 638359 www.onlineplaygrounds.co.uk



- 6. ALL POSTS WILL BE SUPPLIED WITH THE GROUND FOOT PRE-ATTACHED. IF NOT, PLEASE SEE THE DETAIL BELOW ON SECURING THE FOOT TO THE UNDERIDE OF THE UPRIGHT POSTS.
- 7. FINALLY, ENSURE UNIT IS LEVEL AND PLUMB, ALL FIXINGS HAVE BEEN TIGHTENED AND PROTECTIVE CAPS IN PLACE, ADD CONCRETE TO EACH FOUNDATION HOLE AND LEAVE FOR 48 HOURS

