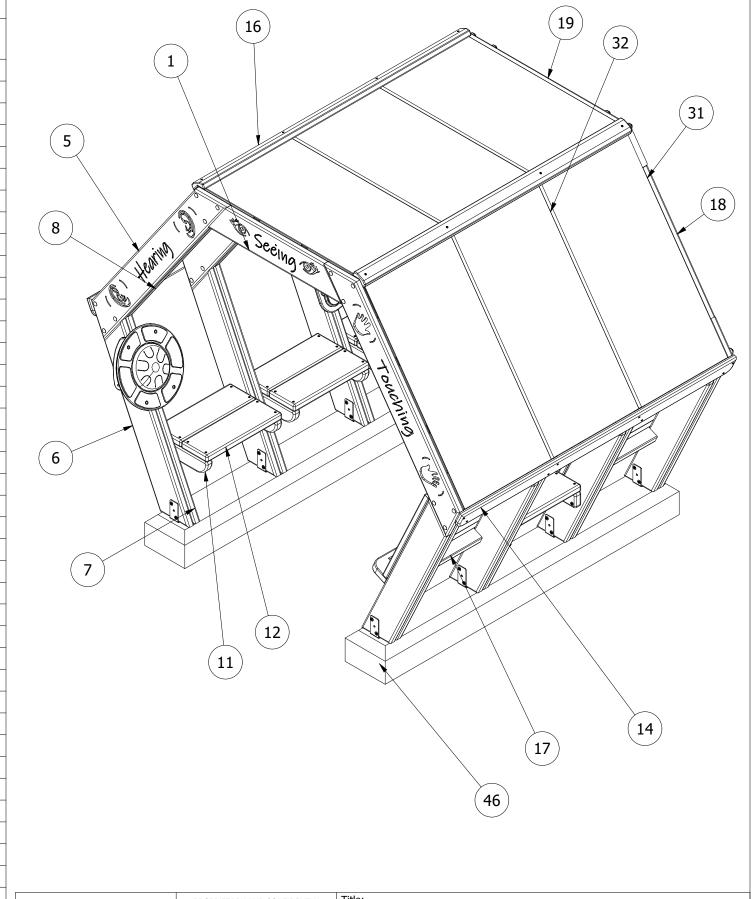
2 3 TB-200-1116	PARTS LIST					
2 3 TB-200-1116	ITEM	QTY	PART NUMBER	DESCRIPTION	STOCK NUMBER	
3 TB-200-1117	1	1	TB-200-1115	1000 X 195 X 45	COMTIMSAW0004	
4 1 TB-200-1118 1600 X 195 X 45 COMTIMSAW0004 5 1 TB-200-1120 1600 X 195 X 45 COMTIMSAW0004 6 8 TB-200-1120 1200 X 195 X 45 COMTIMSAW0004 7 8 TB-200-1121 1425 X 195 X 45 COMTIMSAW0004 8 6 TB-200-1123 1600 X 195 X 45 COMTIMSAW0004 9 3 TB-200-1123 1600 X 195 X 45 COMTIMSAW0001 10 3 TB-200-1124 1600 X 195 X 45 COMTIMSAW0001 11 8 TB-200-1126 565 X 195 X 45 COMTIMSAW0001 12 8 TB-200-1126 565 X 195 X 45 COMTIMSAW0001 13 8 TB-200-1128 2055 X 120 X 33 COMTIMSAW0001 14 2 TB-200-1130 565 X 195 X 45 COMTIMSAW00007 16 2 TB-200-1131 390 X 95 X 45 COMTIMSAW00004 16 2 TB-200-1131 390 X 95 X 45 COMTIMSAW00004 16 2 TB-200-1133 1	2	3	TB-200-1116	1000 X 195 X 45	COMTIMSAW0004	
5 1 TB-200-1119 1600 X 195 X 45 COMTIMSAW0004 6 8 TB-200-1120 1200 X 195 X 45 COMTIMSAW0004 7 8 TB-200-1121 1425 X 195 X 45 COMTIMSAW0004 8 6 TB-200-1122 1136 X 195 X 45 COMTIMSAW0004 9 3 TB-200-1124 1600 X 195 X 45 COMTIMSAW0007 10 3 TB-200-1125 390 X 95 X 45 COMTIMSAW0007 11 8 TB-200-1126 565 X 195 X 45 COMTIMSAW0007 12 8 TB-200-1127 745 X 120 X 33 COMTIMSAW0007 14 2 TB-200-1128 2055 X 120 X 33 COMTIMSAW0007 15 18 TB-200-1130 390 X 95 X 45 COMTIMSAW0007 16 2 TB-200-1131 390 X 95 X 45 COMTIMSAW00007 17 2 TB-200-1133 136 X 195 X 45 COMTIMSAW00007 18 2 TB-200-1133 136 X 195 X 45 COMTIMSAW00007 19 1 TB-200-1133 136	3	3	TB-200-1117	1476 X 195 X 45	COMTIMSAW0004	
6 8 TB-200-1120 1200 X 195 X 45 COMTIMSAW0004 7 8 TB-200-1121 1425 X 195 X 45 COMTIMSAW0004 8 6 TB-200-1122 1136 X 195 X 45 COMTIMSAW0004 9 3 TB-200-1123 1600 X 195 X 45 COMTIMSAW0004 10 3 TB-200-1125 390 X 95 X 45 COMTIMSAW0007 12 8 TB-200-1126 565 X 195 X 45 COMTIMSAW0001 13 8 TB-200-1128 2055 X 120 X 33 COMTIMSAW0017 14 2 TB-200-1130 565 X 45 X 45 (TRIM 95 X 45) COMTIMSAW0007 16 2 TB-200-1130 565 X 45 X 45 (TRIM 95 X 45) COMTIMSAW0007 16 2 TB-200-1132 745 X 195 X 45 COMTIMSAW00007 17 2 TB-200-1133 1136 X 195 X 45 COMTIMSAW00004 18 2 TB-200-1133 1136 X 195 X 45 COMTIMSAW00004 20 6 TB-200-1133 1136 X 195 X 45 COMTIMSAW00004 21 1 <td< td=""><td>4</td><td>1</td><td>TB-200-1118</td><td>1600 X 195 X 45</td><td>COMTIMSAW0004</td></td<>	4	1	TB-200-1118	1600 X 195 X 45	COMTIMSAW0004	
7 8 TB-200-1121 1425 X 195 X 45 COMTIMSAW0004 8 6 TB-200-1123 1136 X 195 X 45 COMTIMSAW0004 10 3 TB-200-1124 1600 X 195 X 45 COMTIMSAW0004 11 8 TB-200-1126 565 X 195 X 45 COMTIMSAW0001 12 8 TB-200-1126 565 X 195 X 45 COMTIMSAW00017 14 2 TB-200-1127 745 X 120 X 33 COMTIMSAW0017 14 2 TB-200-1130 565 X 45 X 45 (TRIM 95 X 45) COMTIMSAW0017 15 18 TB-200-1131 390 X 95 X 45 COMTIMSAW0007 16 2 TB-200-1131 390 X 95 X 45 COMTIMSAW0007 17 2 TB-200-1131 390 X 95 X 45 COMTIMSAW00007 18 2 TB-200-1133 1136 X 195 X 45 COMTIMSAW00007 19 1 TB-200-1134 1476 X 195 X 45 COMTIMSAW00007 20 6 TB-200-1134 1476 X 195 X 45 COMTIMSAW00004 21 1 ARTIFICIAL G	5	1	TB-200-1119	1600 X 195 X 45	COMTIMSAW0004	
8 6 TB-200-1122 1136 X 195 X 45 COMTIMSAW0004 9 3 TB-200-1123 1600 X 195 X 45 COMTIMSAW0004 10 3 TB-200-1124 1600 X 195 X 45 COMTIMSAW0004 11 8 TB-200-1125 390 X 95 X 45 COMTIMSAW0007 12 8 TB-200-1126 565 X 195 X 45 COMTIMSAW0017 14 2 TB-200-1128 2055 X 120 X 33 COMTIMSAW0017 15 18 TB-200-1130 565 X 45 X 45 (TRIM 95 X 45) COMTIMSAW0007 16 2 TB-200-1131 390 X 95 X 45 COMTIMSAW0007 17 2 TB-200-1132 745 X 195 X 45 COMTIMSAW0004 18 2 TB-200-1132 745 X 195 X 45 COMTIMSAW0004 19 1 TB-200-1133 1136 X 195 X 45 COMTIMSAW0004 19 1 TB-200-1134 1476 X 195 X 45 COMTIMSAW0007 20 6 TB-200-1135 1965 X 45 X 45 (TRIM 95 X 45) COMTIMSAW00004 21 1 T	6	8	TB-200-1120	1200 X 195 X 45	COMTIMSAW0004	
9 3 TB-200-1123	7	8	TB-200-1121	1425 X 195 X 45	COMTIMSAW0004	
10 3 TB-200-1124	8	6	TB-200-1122	1136 X 195 X 45	COMTIMSAW0004	
10 3 TB-200-1124	9	3	TB-200-1123	1600 X 195 X 45	COMTIMSAW0004	
11		3		1600 X 195 X 45		
12		8				
13		8				
14	13	8				
15 18 TB-200-1130 565 X 45 X 45 (TRIM 95 X 45) COMTIMSAW0007 16 2 TB-200-1131 390 X 95 X 45 COMTIMSAW00004 17 2 TB-200-1132 745 X 195 X 45 COMTIMSAW00004 18 2 TB-200-1133 1136 X 195 X 45 COMTIMSAW00004 19 1 TB-200-1134 1476 X 195 X 45 COMTIMSAW00007 20 6 TB-200-1135 1965 X 45 X 45 (TRIM 95 X 45) COMTIMSAW00007 21 1 ARTIFICIAL GRASS ARTIFICIAL GRASS (SEATING) COMTIMSAW00007 22 1 FIECOFLAT - Eco-Fiat Chimes ECO-FLAT CHIMES (WO POSTS) 1 23 1 FIECOFLAT - Eco-Fiat Chimes ECO-FLAT CHIMES (WO POSTS) 1 24 1 625 x 625 Acrylic 625 X 625 CHALKBOARD 1 25 1 625 x 625 Chalkboard 625 x 625 CHALKBOARD 1 26 1 Teal Acrylic 5mm 1350 x 655 x 5 (BLUE 7704) 2 27 2 Teal Acrylic 5mm 1350 x 655 x 5 (BLUE 7703) COMPOL0045 </td <td>14</td> <td>2</td> <td>TB-200-1128</td> <td>2055 X 120 X 33</td> <td></td>	14	2	TB-200-1128	2055 X 120 X 33		
16 2 TB-200-1131 390 X 95 X 45 COMTIMSAW0007 17 2 TB-200-1132 745 X 195 X 45 COMTIMSAW0004 18 2 TB-200-1133 1136 X 195 X 45 COMTIMSAW0004 19 1 TB-200-1134 1476 X 195 X 45 COMTIMSAW0004 20 6 TB-200-1135 1965 X 45 X 45 (TRIM 95 X 45) COMTIMSAW0007 21 1 ARTIFICIAL GRASS ARTIFICIAL GRASS (SEATING) COMTIMSAW0007 22 1 FIECOTD-WP - Eco-Tongue Drum ECO-TONGUE DRUM (WO POSTS) ECO-TONGUE DRUM (WO POSTS) 23 1 FIECOFLAT - Eco-Flat Chimes ECO-FLAT CHIMES (WO POSTS) ECO-TONGUE DRUM (WO POSTS) 24 1 625 x 625 Acrylic 625 X 625 CLEAR ACRYLIC ECO-FLAT CHIMES (WO POSTS) 25 1 625 x 625 Chalkboard 625 X 625 CHALKBOARD ECO-FLAT CHIMES (WO POSTS) 26 1 Teal Acrylic 5mm 1350 x 655 x 5 (BLUE 7704) ECO-FLAT CHIMES (WO POSTS) 28 2 Bua Acrylic 5mm 1350 x 655 x 5 (BLUE 7704) COMPOL0045 28	15	18	TB-200-1130	565 X 45 X 45 (TRIM 95 X 45)	COMTIMSAW0007	
17 2 TB-200-1132 745 X 195 X 45 COMTIMSAW0004 18 2 TB-200-1133 1136 X 195 X 45 COMTIMSAW0004 19 1 TB-200-1134 1476 X 195 X 45 COMTIMSAW0004 20 6 TB-200-1135 1965 X 45 X 45 (TRIM 95 X 45) COMTIMSAW0007 21 1 ARTIFICIAL GRASS ARTIFICIAL GRASS (SEATING) 22 1 FIECOTD-WP - Eco-Tongue Drum ECO-TONGUE DRUM (WO POSTS) 23 1 FIECOFLAT - Eco-Flat Chimes ECO-FLAT CHIMES (WO POSTS) 24 1 625 x 625 Chalkboard 625 x 625 CHALKBOARD 25 1 625 x 625 Chalkboard 625 x 625 CHALKBOARD 26 1 Teal Acrylic 5mm V2 1200 x 655 x 5 (BLUE 7704) 27 2 Teal Acrylic 5mm 1350 x 655 x 5 (BLUE 7703) COMPOL0045 29 1 Blue Acrylic 5mm V2 1200 x 655 x 5 (FLLOW 2202) COMPOL0045 30 1 Yellow Acrylic 5mm V2 1200 x 655 x 5 (YELLOW 2202) COMPOL0047 31 2 Yellow Acrylic 5mm 1350 x	16	2	TB-200-1131		COMTIMSAW0007	
18 2 TB-200-1133 1136 X 195 X 45 COMTIMSAW0004 19 1 TB-200-1134 1476 X 195 X 45 COMTIMSAW0007 20 6 TB-200-1135 1965 X 45 X 45 (TRIM 95 X 45) COMTIMSAW0007 21 1 ARTIFICIAL GRASS ARTIFICIAL GRASS (SEATING) COMTIMSAW0007 22 1 FIECOTD-WP - Eco-Tongue Drum ECO-TONIGUE DRUM (WO POSTS) ECO-TONIGUE DRUM (WO POSTS) 23 1 FIECOFLAT - Eco-Flat Chimes ECO-FLAT CHIMES (WO POSTS) ECO-TONIGUE DRUM (WO POSTS) 24 1 625 x 625 CABIABOARD 625 X 625 CHALKBOARD DECO-FLAT CHIMES (WO POSTS) 25 1 625 x 625 CHAIKBOARD DECO-FLAT CHIMES (WO POSTS) DECO-FLAT CHIMES (WO POSTS) 26 1 Teal Acrylic Smm_V2 1200 x 655 x 5 (BLUE 7704) DECO-FLAT CHIMES (WO POSTS) 27 2 Teal Acrylic Smm_V2 1200 x 655 x 5 (BLUE 7704) DECO-FLAT CHIMES (WO POSTS) 28 2 Blue Acrylic Smm_V2 1200 x 655 x 5 (BLUE 7703) COMPOL0045 29 1 Blue Acrylic Smm_V2 1200 x 655 x 5 (BLUE 7703)<	17	2			COMTIMSAW0004	
19 1 TB-200-1134 1476 X 195 X 45 COMTIMSAW0004 20 6 TB-200-1135 1965 X 45 X 45 (TRIM 95 X 45) COMTIMSAW0007 21 1 ARTIFICIAL GRASS ARTIFICIAL GRASS (SEATING) 22 1 FIECOTD-WP - Eco-Tongue Drum ECO-TONGUE DRUM (WO POSTS) 23 1 FIECOFLAT - Eco-Flat Chimes ECO-FLAT CHIMES (WO POSTS) 24 1 625 x 625 Acrylic 625 X 625 CLEAR ACRYLIC 25 1 625 x 625 Chalkboard 625 X 625 CHALKBOARD 26 1 Teal Acrylic 5mm_V2 1200 x 655 x 5 (BLUE 7704) 27 2 Teal Acrylic 5mm 1350 x 655 x 5 (BLUE 7704) 28 2 Blue Acrylic 5mm_V2 1200 x 655 x 5 (BLUE 7703) COMPOL0045 29 1 Blue Acrylic 5mm_V2 1200 x 655 x 5 (YELLOW 2202) COMPOL0047 31 2 Yellow Acrylic 5mm 1350 x 655 x 5 (YELLOW 2202) COMPOL0047 31 2 Yellow Acrylic 5mm 1350 x 655 x 5 (YELLOW 2202) COMPOL0047 32 4 PVC Joining Trim White	18	2	TB-200-1133			
20 6 TB-200-1135 1965 X 45 X 45 (TRIM 95 X 45) COMTIMSAW0007 21 1 ARTIFICIAL GRASS ARTIFICIAL GRASS (SEATING) 22 1 FIECOTD-WP - Eco-Tongue Drum ECO-TONGUE DRUM (WO POSTS) 23 1 FIECOFLAT - Eco-Flat Chimes ECO-FLAT CHIMES (WO POSTS) 24 1 625 x 625 Acrylic 625 X 625 CLEAR ACRYLIC 25 1 625 x 625 Chalkboard 625 X 625 CHALKBOARD 26 1 Teal Acrylic 5mm_V2 1200 x 655 x 5 (BLUE 7704) 27 2 Teal Acrylic 5mm 1350 x 655 x 5 (BLUE 7703) COMPOL0045 29 1 Blue Acrylic 5mm_V2 1200 x 655 x 5 (BLUE 7703) COMPOL0045 29 1 Blue Acrylic 5mm_v2 1200 x 655 x 5 (YELLOW 2202) COMPOL0047 30 1 Yellow Acrylic 5mm 1350 x 655 x 5 (YELLOW 2202) COMPOL0047 31 2 Yellow Acrylic 5mm 1350 x 655 x 5 (YELLOW 2202) COMPOL0047 32 4 PVC Joining Trim White 20MM x 8MM x 1.35M COMASWS6X0 33 2<	19	1	TB-200-1134	1476 X 195 X 45		
21 1 ARTIFICIAL GRASS ARTIFICIAL GRASS (SEATING) 22 1 FIECOTD-WP - Eco-Tongue Drum ECO-TONGUE DRUM (WO POSTS) 23 1 FIECOFLAT - Eco-Flat Chimes ECO-FLAT CHIMES (WO POSTS) 24 1 625 x 625 Acrylic 625 x 625 CLEAR ACRYLIC 25 1 625 x 625 Chalkboard 625 x 625 CHALKBOARD 26 1 Teal Acrylic 5mm_V2 1200 x 655 x 5 (BLUE 7704) 27 2 Teal Acrylic 5mm 1350 x 655 x 5 (BLUE 7704) 28 2 Blue Acrylic 5mm 1350 x 655 x 5 (BLUE 7703) COMPOL0045 29 1 Blue Acrylic 5mm_v2 1200 x 655 x 5 (YELLOW 2202) COMPOL0045 30 1 Yellow Acrylic 5mm 1350 x 655 x 5 (YELLOW 2202) COMPOL0047 31 2 Yellow Acrylic 5mm 1350 x 655 x 5 (YELLOW 2202) COMPOL0047 32 4 PVC Joining Trim White 20MM x 8MM x 1.35M COMPOL0047 33 2 PVC Joining Trim White_V2 20MM x 8MM x 1.2M COMA2WS4X70 35 36 M6 x 40 TORX	20	6				
22 1 FIECOTD-WP - Eco-Tongue Drum ECO-TONGUE DRUM (WO POSTS) 23 1 FIECOFLAT - Eco-Flat Chimes ECO-FLAT CHIMES (WO POSTS) 24 1 625 x 625 Acrylic 625 X 625 CLEAR ACRYLIC 25 1 625 x 625 Chalkboard 625 X 625 CHALKBOARD 26 1 Teal Acrylic 5mm_V2 1200 x 655 x 5 (BLUE 7704) 27 2 Teal Acrylic 5mm 1350 x 655 x 5 (BLUE 7703) COMPOL0045 29 1 Blue Acrylic 5mm_V2 1200 x 655 x 5 (BLUE 7703) COMPOL0045 30 1 Yellow Acrylic 5mm_v2 1200 x 655 x 5 (YELLOW 2202) COMPOL0047 31 2 Yellow Acrylic 5mm 1350 x 655 x 5 (YELLOW 2202) COMPOL0047 31 2 Yellow Acrylic 5mm 1350 x 655 x 5 (YELLOW 2202) COMPOL0047 32 4 PVC Joining Trim White 20MM X 8MM X 1.35M 2000 2000 2000 2000 2000 2000 2000 2000 2000 2000 2000 2000 2000 2000 2000 2000 2000				· · · · · · · · · · · · · · · · · · ·		
23 1 FIECOFLAT - Eco-Flat Chimes ECO-FLAT CHIMES (WO POSTS) 24 1 625 x 625 Acrylic 625 x 625 CLEAR ACRYLIC 25 1 625 x 625 Chalkboard 625 x 625 CHALKBOARD 26 1 Teal Acrylic 5mm_V2 1200 x 655 x 5 (BLUE 7704) 27 2 Teal Acrylic 5mm 1350 x 655 x 5 (BLUE 7703) COMPOL0045 28 2 Blue Acrylic 5mm 1350 x 655 x 5 (BLUE 7703) COMPOL0045 29 1 Blue Acrylic 5mm_V2 1200 x 655 x 5 (BLUE 7703) COMPOL0045 30 1 Yellow Acrylic 5mm_V2 1200 x 655 x 5 (YELLOW 2202) COMPOL0047 31 2 Yellow Acrylic 5mm 1350 x 655 x 5 (YELLOW 2202) COMPOL0047 31 2 Yellow Acrylic 5mm 1350 x 655 x 5 (YELLOW 2202) COMPOL0047 32 4 PVC Joining Trim White 20MM X 8MM X 1.35M 2000 COMPOL0047 33 2 PVC Joining Trim White_V2 20MM X 8MM X 1.2M COMA2WS4X70 34 44 47 7 TORX WOODSCREW 40MM TORX WOODSCREW COMA	22	1		` ,		
24 1 625 x 625 Acrylic 625 x 625 CLEAR ACRYLIC 25 1 625 x 625 Chalkboard 625 x 625 CHALKBOARD 26 1 Teal Acrylic 5mm_V2 1200 x 655 x 5 (BLUE 7704) 27 2 Teal Acrylic 5mm 1350 x 655 x 5 (BLUE 7704) 28 2 Blue Acrylic 5mm 1350 x 655 x 5 (BLUE 7703) COMPOL0045 29 1 Blue Acrylic 5mm_v2 1200 x 655 x 5 (BLUE 7703) COMPOL0045 30 1 Yellow Acrylic 5mm_v2 1200 x 655 x 5 (FELLOW 2202) COMPOL0047 31 2 Yellow Acrylic 5mm 1350 x 655 x 5 (YELLOW 2202) COMPOL0047 31 2 Yellow Acrylic 5mm 1350 x 655 x 5 (YELLOW 2202) COMPOL0047 31 2 Yellow Acrylic 5mm 1350 x 655 x 5 (YELLOW 2202) COMPOL0047 31 2 Yellow Acrylic 5mm 1350 x 655 x 5 (YELLOW 2202) COMPOL0047 31 2 Yellow Acrylic 5mm 1350 x 655 x 5 (YELLOW 2202) COMPOL0047 31 2 Yellow Acrylic 5mm 200m x 800 x 80						
25 1 625 x 625 Chalkboard 625 x 625 CHALKBOARD 26 1 Teal Acrylic 5mm_V2 1200 x 655 x 5 (BLUE 7704) 27 2 Teal Acrylic 5mm 1350 x 655 x 5 (BLUE 7704) 28 2 Blue Acrylic 5mm 1350 x 655 x 5 (BLUE 7703) COMPOL0045 29 1 Blue Acrylic 5mm_v2 1200 x 655 x 5 (BLUE 7703) COMPOL0045 30 1 Yellow Acrylic 5mm_v2 1200 x 655 x 5 (YELLOW 2202) COMPOL0047 31 2 Yellow Acrylic 5mm 1350 x 655 x 5 (YELLOW 2202) COMPOL0047 32 4 PVC Joining Trim White 20MM X 8MM X 1.35M COMPOL0047 33 2 PVC Joining Trim White_V2 20MM X 8MM X 1.2M COMA2WS4X70 34 24 M4 X 70 TORX WOODSCREW M4 X 70 TORX WOODSCREW COMA2WS6X40 35 36 M6 X 40 TORX WOODSCREW 40MM TORX WOODSCREW COMA2WS6X50 37 48 M6 X 50 TORX WOODSCREW 50MM TORX WOODSCREW COMA2WS6X50 38 24 M8 X 50 TORX WASHER HEAD 50MM WASHER SCREW CO				` ` '		
26 1 Teal Acrylic 5mm_V2 1200 x 655 x 5 (BLUE 7704) 27 2 Teal Acrylic 5mm 1350 x 655 x 5 (BLUE 7704) 28 2 Blue Acrylic 5mm 1350 x 655 x 5 (BLUE 7703) COMPOL0045 29 1 Blue Acrylic 5mm_v2 1200 x 655 x 5 (BLUE 7703) COMPOL0047 30 1 Yellow Acrylic 5mm_v2 1200 x 655 x 5 (YELLOW 2202) COMPOL0047 31 2 Yellow Acrylic 5mm 1350 x 655 x 5 (YELLOW 2202) COMPOL0047 32 4 PVC Joining Trim White 20MM x 8MM x 1.35M COMPOL0047 33 2 PVC Joining Trim White_V2 20MM x 8MM x 1.2M COMA2WS4X70 34 24 M4 X 70 TORX WOODSCREW M4 X 70 TORX WOODSCREW COMA2WS6X40 35 36 M6 X 40 TORX WOODSCREW 40MM TORX WOODSCREW COMA2WS6X50 37 48 M6 X 60 TORX WOODSCREW 50MM TORX WOODSCREW COMA2WS6X50 38 24 M8 X 50 TORX WASHER HEAD 50MM WASHER SCREW COMA2WH8X50 41 24 M8 X 100 TORX WASHER HEAD 100MM		1	-			
27 2 Teal Acrylic 5mm 1350 x 655 x 5 (BLUE 7704) 28 2 Blue Acrylic 5mm 1350 x 655 x 5 (BLUE 7703) COMPOL0045 29 1 Blue Acrylic 5mm_v2 1200 x 655 x 5 (BLUE 7703) COMPOL0045 30 1 Yellow Acrylic 5mm_v2 1200 x 655 x 5 (YELLOW 2202) COMPOL0047 31 2 Yellow Acrylic 5mm 1350 x 655 x 5 (YELLOW 2202) COMPOL0047 32 4 PVC Joining Trim White 20MM X 8MM X 1.35M COMPOL0047 33 2 PVC Joining Trim White_V2 20MM X 8MM X 1.2M COMA2WS4X70 34 24 M4 X 70 TORX WOODSCREW M4 X 70 TORX WOODSCREW COMA2WS6X40 36 8 M6 X 40 TORX WOODSCREW 40MM TORX WOODSCREW COMA2WS6X50 37 48 M6 X 60 TORX WOODSCREW 60MM TORX WOODSCREW COMA2WS6X60 38 24 M8 X 50 TORX WASHER HEAD 50MM WASHER SCREW COMA2WH8X50 41 24 M8 X 100 TORX WASHER HEAD 100MM WASHER HEAD COMA2WH8X50 46 8 U-SHAPE POST FOOT_91MM<						
28 2 Blue Acrylic 5mm 1350 x 655 x 5 (BLUE 7703) COMPOL0045 29 1 Blue Acrylic 5mm_V2 1200 x 655 x 5 (BLUE 7703) COMPOL0045 30 1 Yellow Acrylic 5mm_v2 1200 x 655 x 5 (YELLOW 2202) COMPOL0047 31 2 Yellow Acrylic 5mm 1350 x 655 x 5 (YELLOW 2202) COMPOL0047 32 4 PVC Joining Trim White 20MM X 8MM X 1.35M COMPOL0047 33 2 PVC Joining Trim White_V2 20MM X 8MM X 1.2M COMA2WS4X70 34 24 M4 X 70 TORX WOODSCREW M4 X 70 TORX WOODSCREW COMA2WS6X40 36 8 M6 X 50 TORX WOODSCREW 50MM TORX WOODSCREW COMA2WS6X50 37 48 M6 X 60 TORX WOODSCREW 60MM TORX WOODSCREW COMA2WS6X60 38 24 M8 X 50 TORX WASHER HEAD 50MM WASHER SCREW COMA2WH8X50 41 24 M8 X 100 TORX WASHER HEAD 100MM WASHER HEAD COMA2WH8X100 46 8 U-SHAPE POST FOOT_91MM POST FOOT COMA2WH8X80 40 40 M8		2	. –			
29 1 Blue Acrylic 5mm_V2 1200 x 655 x 5 (BLUE 7703) COMPOL0045 30 1 Yellow Acrylic 5mm_v2 1200 x 655 x 5 (YELLOW 2202) COMPOL0047 31 2 Yellow Acrylic 5mm 1350 x 655 x 5 (YELLOW 2202) COMPOL0047 32 4 PVC Joining Trim White 20MM X 8MM X 1.35M 33 2 PVC Joining Trim White_V2 20MM X 8MM X 1.2M 34 24 M4 X 70 TORX WOODSCREW M4 X 70 TORX WOODSCREW COMA2WS4X70 35 36 M6 X 40 TORX WOODSCREW 40MM TORX WOODSCREW COMA2WS6X40 36 8 M6 X 50 TORX WOODSCREW 50MM TORX WOODSCREW COMA2WS6X50 37 48 M6 X 60 TORX WOODSCREW 60MM TORX WOODSCREW COMA2WS6X60 38 24 M8 X 50 TORX WASHER HEAD 50MM WASHER SCREW COMA2WH8X50 41 24 M8 X 100 TORX WASHER HEAD 100MM WASHER HEAD COMA2WH8X100 46 8 U-SHAPE POST FOOT_91MM POST FOOT COMSTEMISO031 39 80 M6 X 80 TORX WOODSCREW 80MM TORX WOODSCR			-	1 1	COMPOL0045	
30 1 Yellow Acrylic 5mm _v2 1200 x 655 x 5 (YELLOW 2202) COMPOL0047 31 2 Yellow Acrylic 5mm 1350 x 655 x 5 (YELLOW 2202) COMPOL0047 32 4 PVC Joining Trim White 20MM x 8MM x 1.35M COMPOL0047 33 2 PVC Joining Trim White_V2 20MM x 8MM x 1.2M COMA2WS4X70 34 24 M4 x 70 TORX WOODSCREW M4 X 70 TORX WOODSCREW COMA2WS6X40 35 36 M6 x 40 TORX WOODSCREW 40MM TORX WOODSCREW COMA2WS6X50 36 8 M6 x 50 TORX WOODSCREW 50MM TORX WOODSCREW COMA2WS6X50 37 48 M6 x 60 TORX WOODSCREW 60MM TORX WOODSCREW COMA2WS6X60 38 24 M8 X 50 TORX WASHER HEAD 50MM WASHER SCREW COMA2WH8X50 41 24 M8 X 100 TORX WASHER HEAD 100MM WASHER HEAD COMSTEMISO031 39 80 M6 X 80 TORX WOODSCREW 80MM TORX WOODSCREW COMA2WS6X80 40 40 M8 X 80 TORX WASHER HEAD 80MM WASHER SCREW COMA2WH8X80 42 48				` ´		
31 2 Yellow Acrylic 5mm 1350 x 655 x 5 (YELLOW 2202) COMPOL0047 32 4 PVC Joining Trim White 20MM X 8MM X 1.35M 2 33 2 PVC Joining Trim White_V2 20MM X 8MM X 1.2M COMA2WS4X70 34 24 M4 X 70 TORX WOODSCREW M4 X 70 TORX WOODSCREW COMA2WS6X40 35 36 M6 X 40 TORX WOODSCREW 40MM TORX WOODSCREW COMA2WS6X50 36 8 M6 X 50 TORX WOODSCREW 50MM TORX WOODSCREW COMA2WS6X50 37 48 M6 X 60 TORX WOODSCREW 60MM TORX WOODSCREW COMA2WS6X60 38 24 M8 X 50 TORX WASHER HEAD 50MM WASHER SCREW COMA2WH8X50 41 24 M8 X 100 TORX WASHER HEAD 100MM WASHER HEAD COMA2WH8X100 46 8 U-SHAPE POST FOOT_91MM POST FOOT COMSTEMISO031 39 80 M6 X 80 TORX WOODSCREW 80MM TORX WOODSCREW COMA2WH8X80 40 40 M8 X 80 TORX WASHER HEAD 80MM WASHER SCREW COMA2WH8X80 42 48 M10 X 120 COACH B				, ,		
32 4 PVC Joining Trim White 20MM X 8MM X 1.35M 33 2 PVC Joining Trim White_V2 20MM X 8MM X 1.2M 34 24 M4 X 70 TORX WOODSCREW M4 X 70 TORX WOODSCREW COMA2WS6X40 35 36 M6 X 40 TORX WOODSCREW 40MM TORX WOODSCREW COMA2WS6X50 36 8 M6 X 50 TORX WOODSCREW 50MM TORX WOODSCREW COMA2WS6X50 37 48 M6 X 60 TORX WOODSCREW 60MM TORX WOODSCREW COMA2WS6X60 38 24 M8 X 50 TORX WASHER HEAD 50MM WASHER SCREW COMA2WH8X50 41 24 M8 X 100 TORX WASHER HEAD 100MM WASHER HEAD COMA2WH8X100 46 8 U-SHAPE POST FOOT_91MM POST FOOT COMSTEMISO031 39 80 M6 X 80 TORX WOODSCREW 80MM TORX WOODSCREW COMA2WS6X80 40 40 M8 X 80 TORX WASHER HEAD 80MM WASHER SCREW COMA2WH8X80 42 48 M10 X 120 COACH BOLT M10 X 120 (DIN 603) COMA2CBM10X12 43 48 M10 WASHER M10 WASHER (DIN 125) CO			-			
33 2 PVC Joining Trim White_V2 20MM X 8MM X 1.2M 34 24 M4 X 70 TORX WOODSCREW M4 X 70 TORX WOODSCREW COMA2WS4X70 35 36 M6 X 40 TORX WOODSCREW 40MM TORX WOODSCREW COMA2WS6X40 36 8 M6 X 50 TORX WOODSCREW 50MM TORX WOODSCREW COMA2WS6X50 37 48 M6 X 60 TORX WOODSCREW 60MM TORX WOODSCREW COMA2WS6X60 38 24 M8 X 50 TORX WASHER HEAD 50MM WASHER SCREW COMA2WH8X50 41 24 M8 X 100 TORX WASHER HEAD 100MM WASHER HEAD COMA2WH8X100 46 8 U-SHAPE POST FOOT_91MM POST FOOT COMSTEMIS0031 39 80 M6 X 80 TORX WOODSCREW 80MM TORX WOODSCREW COMA2WS6X80 40 40 M8 X 80 TORX WASHER HEAD 80MM WASHER SCREW COMA2WH8X80 42 48 M10 X 120 COACH BOLT M10 X 120 (DIN 603) COMA2CBM10X12 43 48 M10 WASHER M10 WASHER (DIN 125) COMA2FWM10 44 48 M10 NYLOC NUT M10 NYLOC NUT (DIN			-	· · · · · · · · · · · · · · · · · · ·		
34 24 M4 X 70 TORX WOODSCREW M4 X 70 TORX WOODSCREW COMA2WS4X70 35 36 M6 X 40 TORX WOODSCREW 40MM TORX WOODSCREW COMA2WS6X40 36 8 M6 X 50 TORX WOODSCREW 50MM TORX WOODSCREW COMA2WS6X50 37 48 M6 X 60 TORX WOODSCREW 60MM TORX WOODSCREW COMA2WS6X60 38 24 M8 X 50 TORX WASHER HEAD 50MM WASHER SCREW COMA2WH8X50 41 24 M8 X 100 TORX WASHER HEAD 100MM WASHER HEAD COMA2WH8X100 46 8 U-SHAPE POST FOOT_91MM POST FOOT COMSTEMIS0031 39 80 M6 X 80 TORX WOODSCREW 80MM TORX WOODSCREW COMA2WS6X80 40 40 M8 X 80 TORX WASHER HEAD 80MM WASHER SCREW COMA2WH8X80 42 48 M10 X 120 COACH BOLT M10 X 120 (DIN 603) COMA2CBM10X12 43 48 M10 WASHER M10 WASHER (DIN 125) COMA2FWM10 44 48 M10 NYLOC NUT M10 NYLOC NUT (DIN 985) COMA2NNM10 45 48 2 PART CAP (BLACK)						
35 36 M6 X 40 TORX WOODSCREW 40MM TORX WOODSCREW COMA2WS6X40 36 8 M6 X 50 TORX WOODSCREW 50MM TORX WOODSCREW COMA2WS6X50 37 48 M6 X 60 TORX WOODSCREW 60MM TORX WOODSCREW COMA2WS6X60 38 24 M8 X 50 TORX WASHER HEAD 50MM WASHER SCREW COMA2WH8X50 41 24 M8 X 100 TORX WASHER HEAD 100MM WASHER HEAD COMA2WH8X100 46 8 U-SHAPE POST FOOT_91MM POST FOOT COMSTEMIS0031 39 80 M6 X 80 TORX WOODSCREW 80MM TORX WOODSCREW COMA2WS6X80 40 40 M8 X 80 TORX WASHER HEAD 80MM WASHER SCREW COMA2WH8X80 42 48 M10 X 120 COACH BOLT M10 X 120 (DIN 603) COMA2CBM10X12 43 48 M10 WASHER M10 WASHER (DIN 125) COMA2FWM10 44 48 M10 NYLOC NUT M10 NYLOC NUT (DIN 985) COMA2NNM10 45 48 2 PART CAP (BLACK) TWO PART CAP COMPLACAP0028					COMA2WS4X70	
36 8 M6 X 50 TORX WOODSCREW 50MM TORX WOODSCREW COMA2WS6X50 37 48 M6 X 60 TORX WOODSCREW 60MM TORX WOODSCREW COMA2WS6X60 38 24 M8 X 50 TORX WASHER HEAD 50MM WASHER SCREW COMA2WH8X50 41 24 M8 X 100 TORX WASHER HEAD 100MM WASHER HEAD COMA2WH8X100 46 8 U-SHAPE POST FOOT_91MM POST FOOT COMSTEMIS0031 39 80 M6 X 80 TORX WOODSCREW 80MM TORX WOODSCREW COMA2WS6X80 40 40 M8 X 80 TORX WASHER HEAD 80MM WASHER SCREW COMA2WH8X80 42 48 M10 X 120 COACH BOLT M10 X 120 (DIN 603) COMA2CBM10X12 43 48 M10 WASHER M10 WASHER (DIN 125) COMA2FWM10 44 48 M10 NYLOC NUT M10 NYLOC NUT (DIN 985) COMA2NNM10 45 48 2 PART CAP (BLACK) TWO PART CAP COMPLACAP0028						
37 48 M6 X 60 TORX WOODSCREW 60MM TORX WOODSCREW COMA2WS6X60 38 24 M8 X 50 TORX WASHER HEAD 50MM WASHER SCREW COMA2WH8X50 41 24 M8 X 100 TORX WASHER HEAD 100MM WASHER HEAD COMA2WH8X100 46 8 U-SHAPE POST FOOT_91MM POST FOOT COMSTEMIS0031 39 80 M6 X 80 TORX WOODSCREW 80MM TORX WOODSCREW COMA2WS6X80 40 40 M8 X 80 TORX WASHER HEAD 80MM WASHER SCREW COMA2WH8X80 42 48 M10 X 120 COACH BOLT M10 X 120 (DIN 603) COMA2CBM10X12 43 48 M10 WASHER M10 WASHER (DIN 125) COMA2FWM10 44 48 M10 NYLOC NUT M10 NYLOC NUT (DIN 985) COMA2NNM10 45 48 2 PART CAP (BLACK) TWO PART CAP COMPLACAP0028	36	8				
38 24 M8 X 50 TORX WASHER HEAD 50MM WASHER SCREW COMA2WH8X50 41 24 M8 X 100 TORX WASHER HEAD 100MM WASHER HEAD COMA2WH8X100 46 8 U-SHAPE POST FOOT_91MM POST FOOT COMSTEMIS0031 39 80 M6 X 80 TORX WOODSCREW 80MM TORX WOODSCREW COMA2WS6X80 40 40 M8 X 80 TORX WASHER HEAD 80MM WASHER SCREW COMA2WH8X80 42 48 M10 X 120 COACH BOLT M10 X 120 (DIN 603) COMA2CBM10X12 43 48 M10 WASHER M10 WASHER (DIN 125) COMA2FWM10 44 48 M10 NYLOC NUT M10 NYLOC NUT (DIN 985) COMA2NNM10 45 48 2 PART CAP (BLACK) TWO PART CAP COMPLACAP0028	37	48	M6 X 60 TORX WOODSCREW	60MM TORX WOODSCREW	COMA2WS6X60	
46 8 U-SHAPE POST FOOT_91MM POST FOOT COMSTEMIS0031 39 80 M6 X 80 TORX WOODSCREW 80MM TORX WOODSCREW COMA2WS6X80 40 40 M8 X 80 TORX WASHER HEAD 80MM WASHER SCREW COMA2WH8X80 42 48 M10 X 120 COACH BOLT M10 X 120 (DIN 603) COMA2CBM10X12 43 48 M10 WASHER M10 WASHER (DIN 125) COMA2FWM10 44 48 M10 NYLOC NUT M10 NYLOC NUT (DIN 985) COMA2NNM10 45 48 2 PART CAP (BLACK) TWO PART CAP COMPLACAP0028	38	24	M8 X 50 TORX WASHER HEAD	50MM WASHER SCREW		
46 8 U-SHAPE POST FOOT_91MM POST FOOT COMSTEMIS0031 39 80 M6 X 80 TORX WOODSCREW 80MM TORX WOODSCREW COMA2WS6X80 40 40 M8 X 80 TORX WASHER HEAD 80MM WASHER SCREW COMA2WH8X80 42 48 M10 X 120 COACH BOLT M10 X 120 (DIN 603) COMA2CBM10X12 43 48 M10 WASHER M10 WASHER (DIN 125) COMA2FWM10 44 48 M10 NYLOC NUT M10 NYLOC NUT (DIN 985) COMA2NNM10 45 48 2 PART CAP (BLACK) TWO PART CAP COMPLACAP0028	41	24	M8 X 100 TORX WASHER HEAD			
39 80 M6 X 80 TORX WOODSCREW 80MM TORX WOODSCREW COMA2WS6X80 40 40 M8 X 80 TORX WASHER HEAD 80MM WASHER SCREW COMA2WH8X80 42 48 M10 X 120 COACH BOLT M10 X 120 (DIN 603) COMA2CBM10X12 43 48 M10 WASHER M10 WASHER (DIN 125) COMA2FWM10 44 48 M10 NYLOC NUT M10 NYLOC NUT (DIN 985) COMA2NNM10 45 48 2 PART CAP (BLACK) TWO PART CAP COMPLACAP0028	46	8	U-SHAPE POST FOOT 91MM	POST FOOT	COMSTEMIS0031	
40 40 M8 X 80 TORX WASHER HEAD 80MM WASHER SCREW COMA2WH8X80 42 48 M10 X 120 COACH BOLT M10 X 120 (DIN 603) COMA2CBM10X12 43 48 M10 WASHER M10 WASHER (DIN 125) COMA2FWM10 44 48 M10 NYLOC NUT M10 NYLOC NUT (DIN 985) COMA2NNM10 45 48 2 PART CAP (BLACK) TWO PART CAP COMPLACAP0028	39	80			COMA2WS6X80	
42 48 M10 X 120 COACH BOLT M10 X 120 (DIN 603) COMA2CBM10X12 43 48 M10 WASHER M10 WASHER (DIN 125) COMA2FWM10 44 48 M10 NYLOC NUT M10 NYLOC NUT (DIN 985) COMA2NNM10 45 48 2 PART CAP (BLACK) TWO PART CAP COMPLACAP0028						
43 48 M10 WASHER M10 WASHER (DIN 125) COMA2FWM10 44 48 M10 NYLOC NUT M10 NYLOC NUT (DIN 985) COMA2NNM10 45 48 2 PART CAP (BLACK) TWO PART CAP COMPLACAP0028		48			COMA2CBM10X120	
44 48 M10 NYLOC NUT M10 NYLOC NUT (DIN 985) COMA2NNM10 45 48 2 PART CAP (BLACK) TWO PART CAP COMPLACAP0028		48				
45 48 2 PART CAP (BLACK) TWO PART CAP COMPLACAP0028				` '		
		_				
	47		` '			
		ı		'	l	



LINEAR: ±2MM
1 DECIMAL PLACE: ±0.5MM
ANGULAR: ±1°

PROPRIETARY AND CONFIDENTIAL

THE INFORMATION CONTAINED IN THIS DRAWING IS THE SOLE PROPERTY OF FENLAND LEISURE PRODUCTS. ANY REPRODUCTION IN PART OR AS A WHOLE WITHOUT THE WRITTEN PERMISSION OF FENLAND LEISURE PRODUCTS IS PROHIBITED.

PRO-500-248 SENSORY TUNNEL

Product Range:

OUTDOOR FURNITURE

Date:

Page: 1

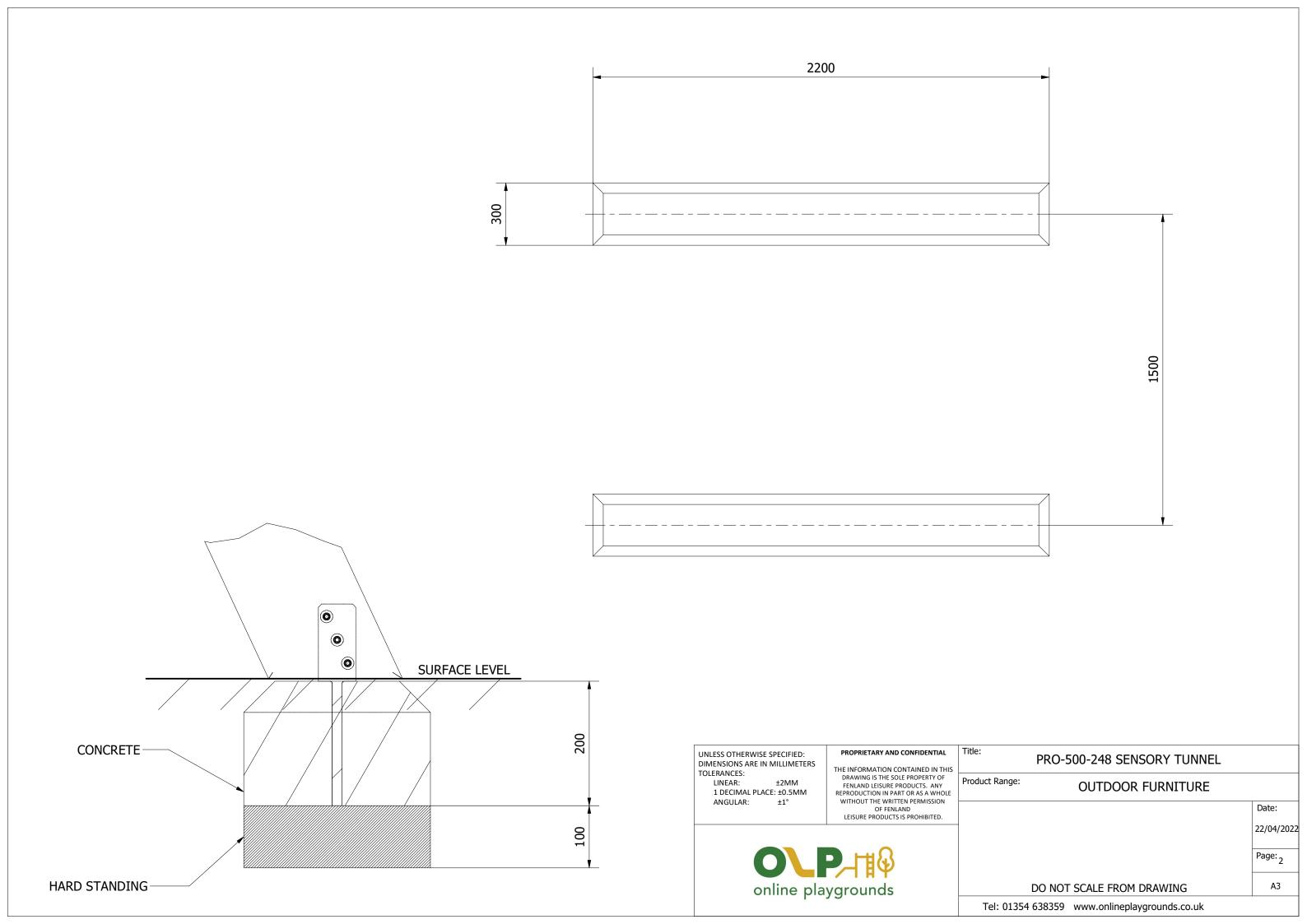
А3

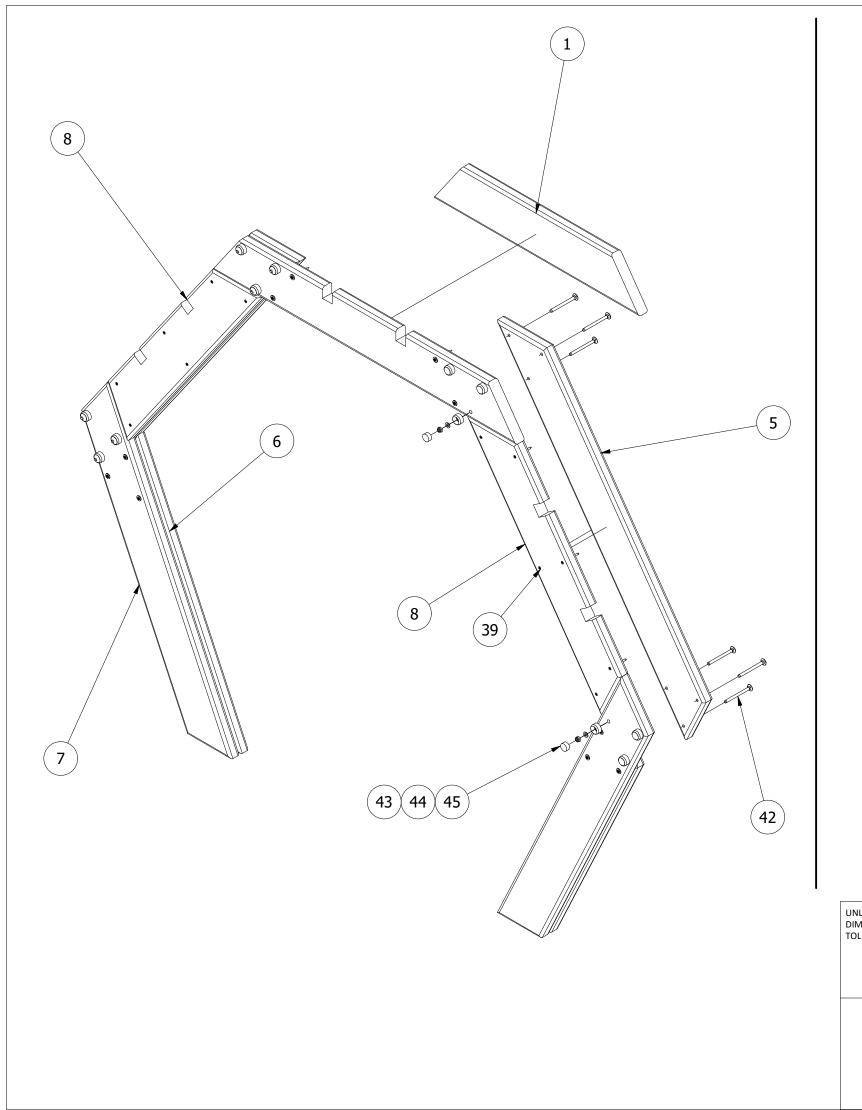
22/04/2022

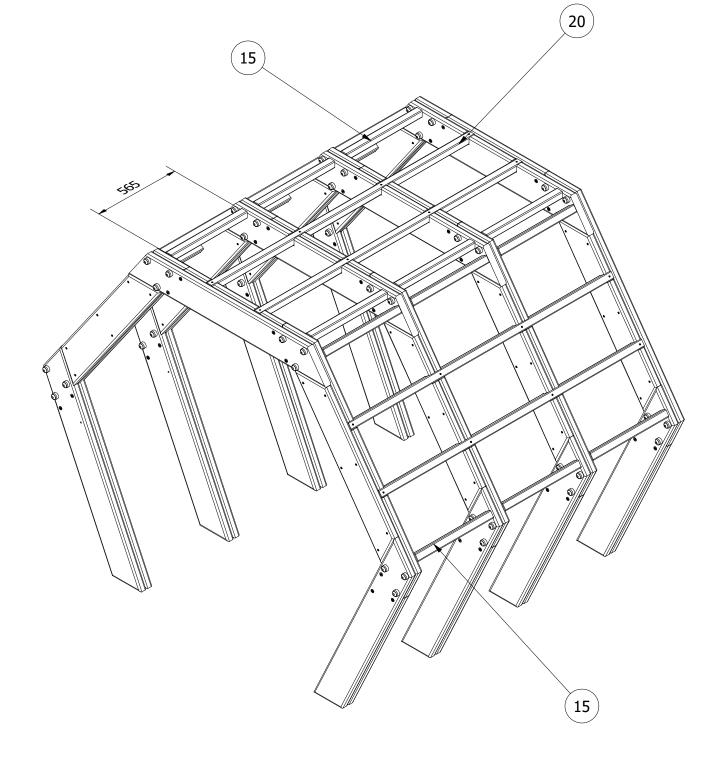
O P H online playgrounds

DO NOT SCALE FROM DRAWING

Tel: 01354 638359 www.onlineplaygrounds.co.uk







LINEAR: ±2MM
1 DECIMAL PLACE: ±0.5MM
ANGULAR: ±1°

PROPRIETARY AND CONFIDENTIAL

THE INFORMATION CONTAINED IN THIS DRAWING IS THE SOLE PROPERTY OF FENLAND LEISURE PRODUCTS. ANY REPRODUCTION IN PART OR AS A WHOLE WITHOUT THE WRITTEN PERMISSION OF FENLAND LEISURE PRODUCTS IS PROHIBITED.

PRO-500-248 SENSORY TUNNEL

Product Range: OUTDOOR FURNITURE

Date:

Page: 3

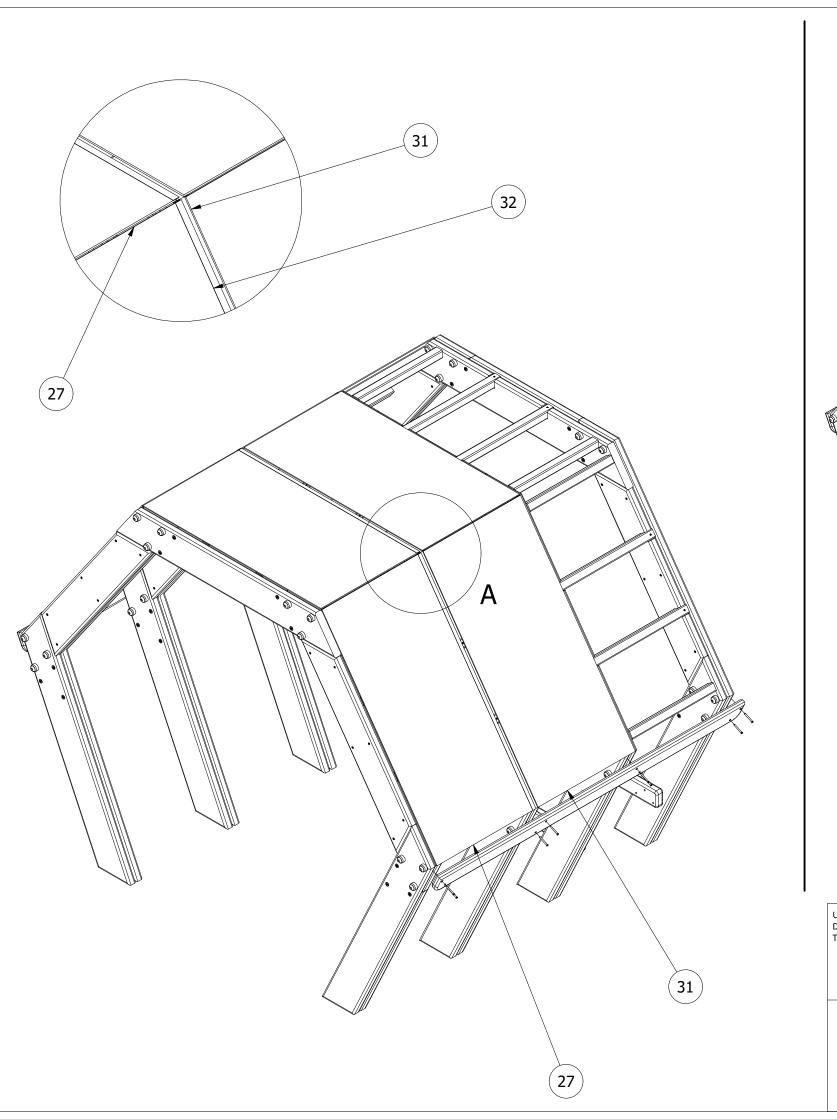
А3

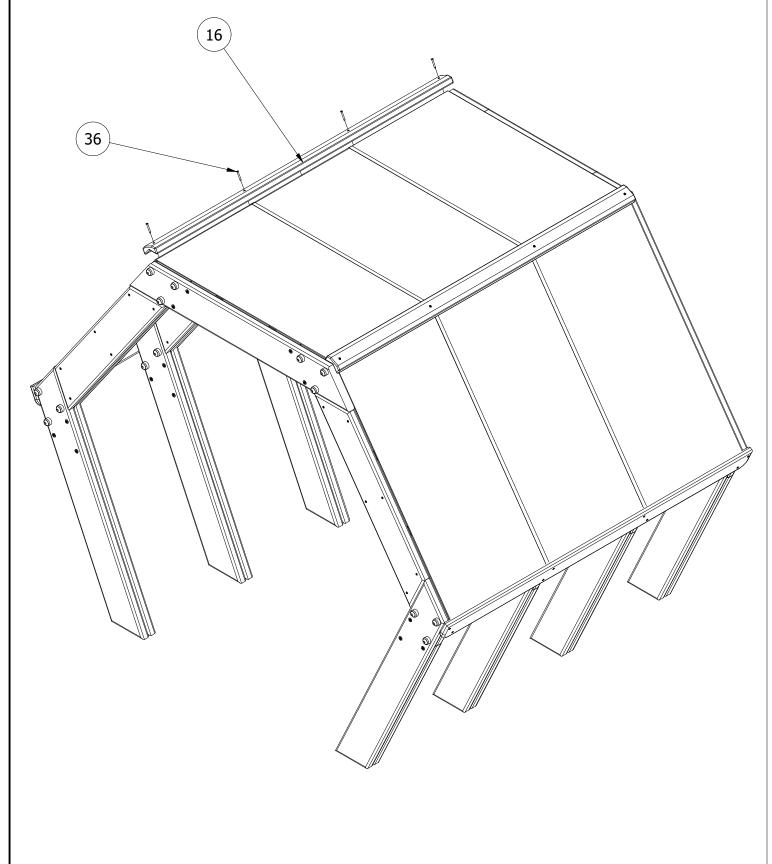
22/04/2022

DO NOT SCALE FROM DRAWING

Tel: 01354 638359 www.onlineplaygrounds.co.uk

online playgrounds





LINEAR: ±2MM
1 DECIMAL PLACE: ±0.5MM
ANGULAR: ±1°

PROPRIETARY AND CONFIDENTIAL

THE INFORMATION CONTAINED IN THIS DRAWING IS THE SOLE PROPERTY OF FENLAND LEISURE PRODUCTS. ANY REPRODUCTION IN PART OR AS A WHOLE WITHOUT THE WRITTEN PERMISSION OF FENLAND LEISURE PRODUCTS IS PROHIBITED.

Title: PRO-500-248 SENSORY TUNNEL

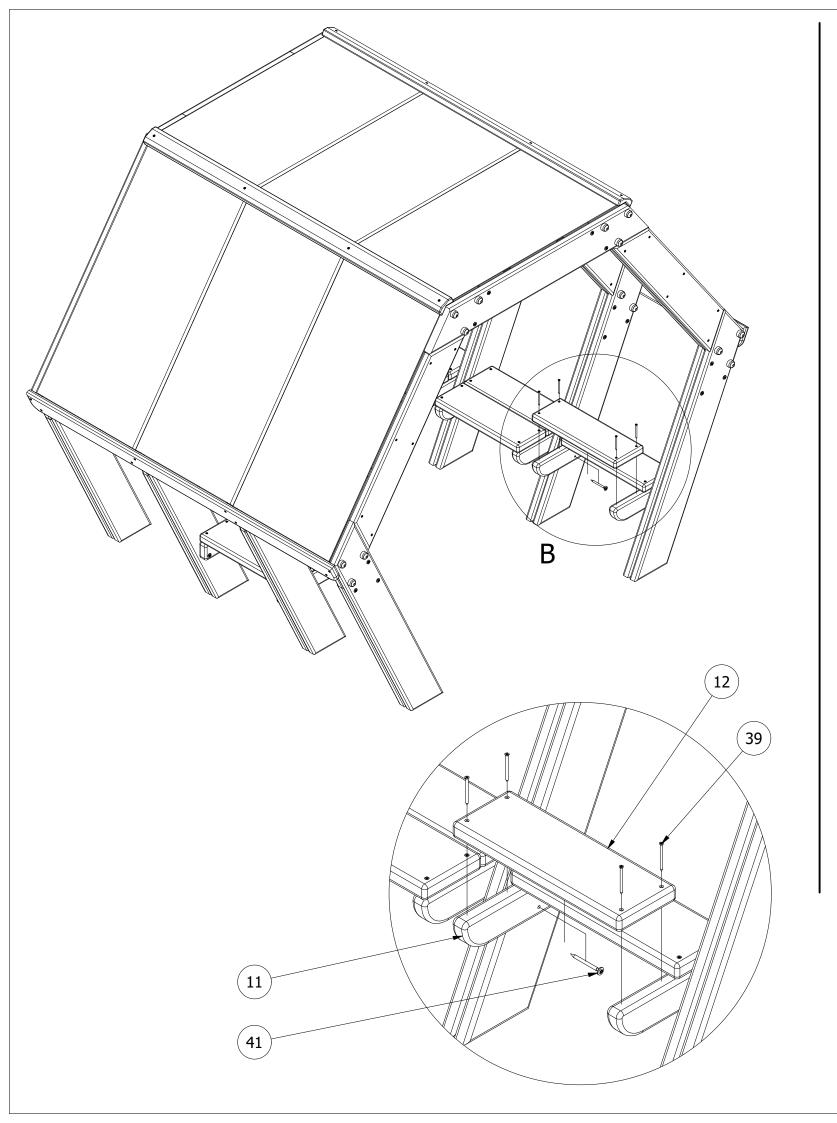
Product Range: OUTDOOR FURNITURE

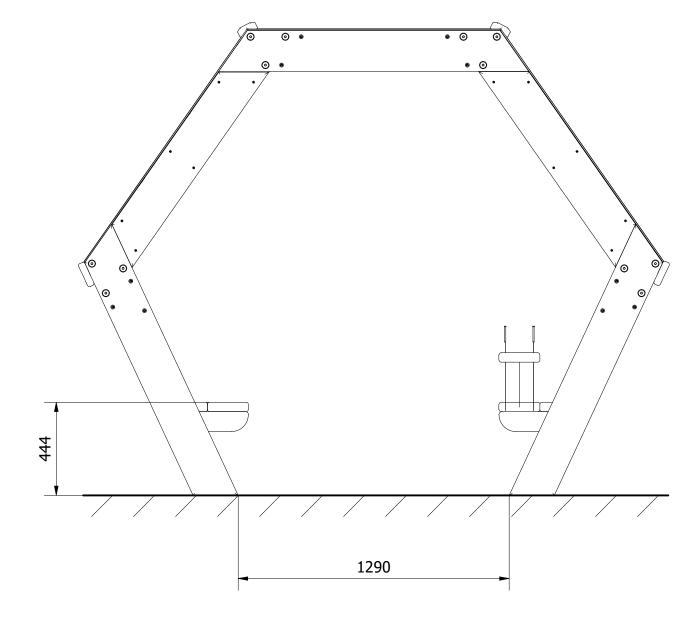
O P online playgrounds

Date: 22/04/2022 Page: 4

DO NOT SCALE FROM DRAWING

Tel: 01354 638359 www.onlineplaygrounds.co.uk





LINEAR: ±2MM
1 DECIMAL PLACE: ±0.5MM
ANGULAR: ±1°

OP-16 online playgrounds

PROPRIETARY AND CONFIDENTIAL

THE INFORMATION CONTAINED IN THIS DRAWING IS THE SOLE PROPERTY OF FENLAND LEISURE PRODUCTS. ANY REPRODUCTION IN PART OR AS A WHOLE WITHOUT THE WRITTEN PERMISSION OF FENLAND LEISURE PRODUCTS IS PROHIBITED.

PRO-500-248 SENSORY TUNNEL

Product Range: OUTDOOR FURNITURE

OUTDOOK TOKNITOKL

22/04/2022 Page: ₅

Date:

А3

DO NOT SCALE FROM DRAWING

Tel: 01354 638359 www.onlineplaygrounds.co.uk

