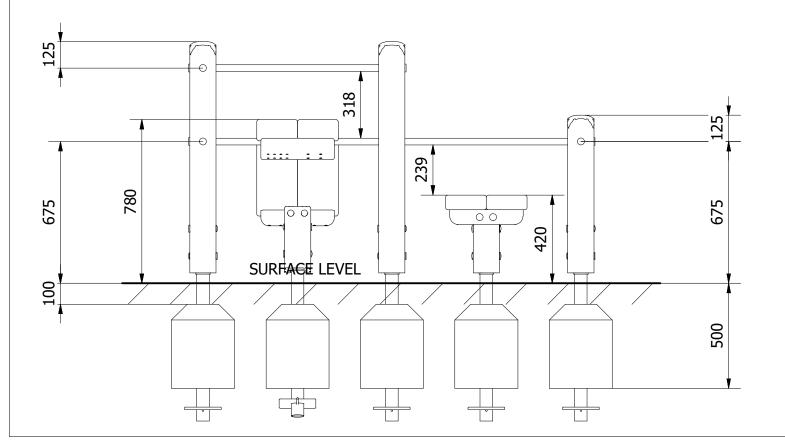
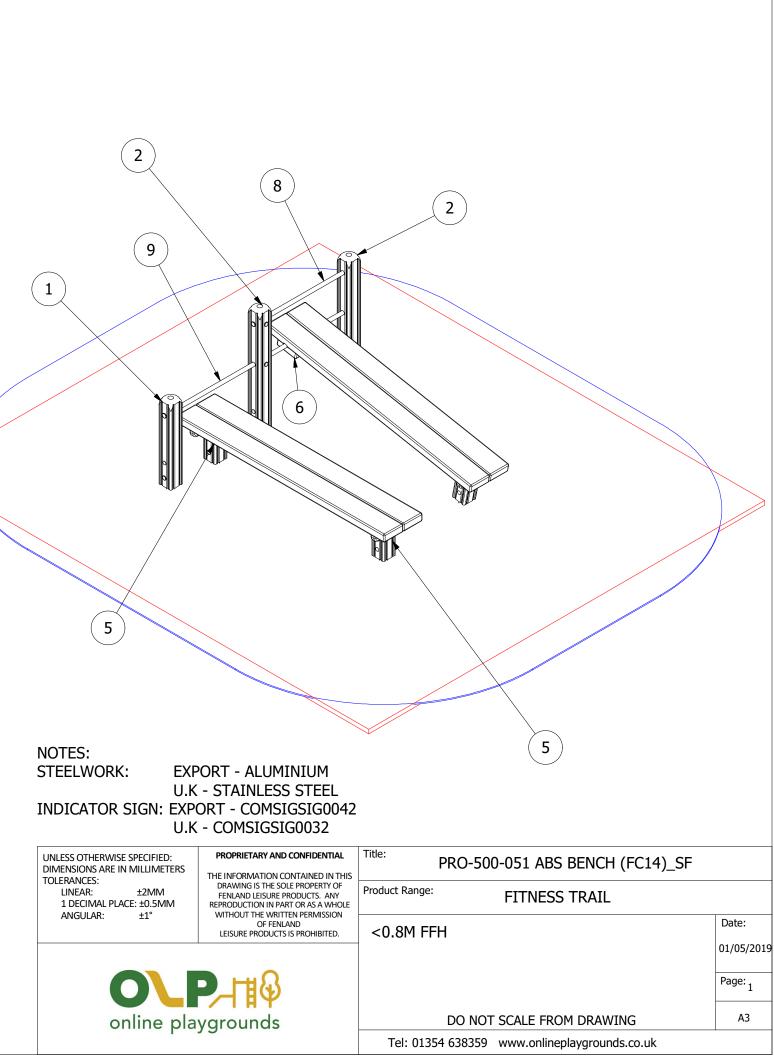
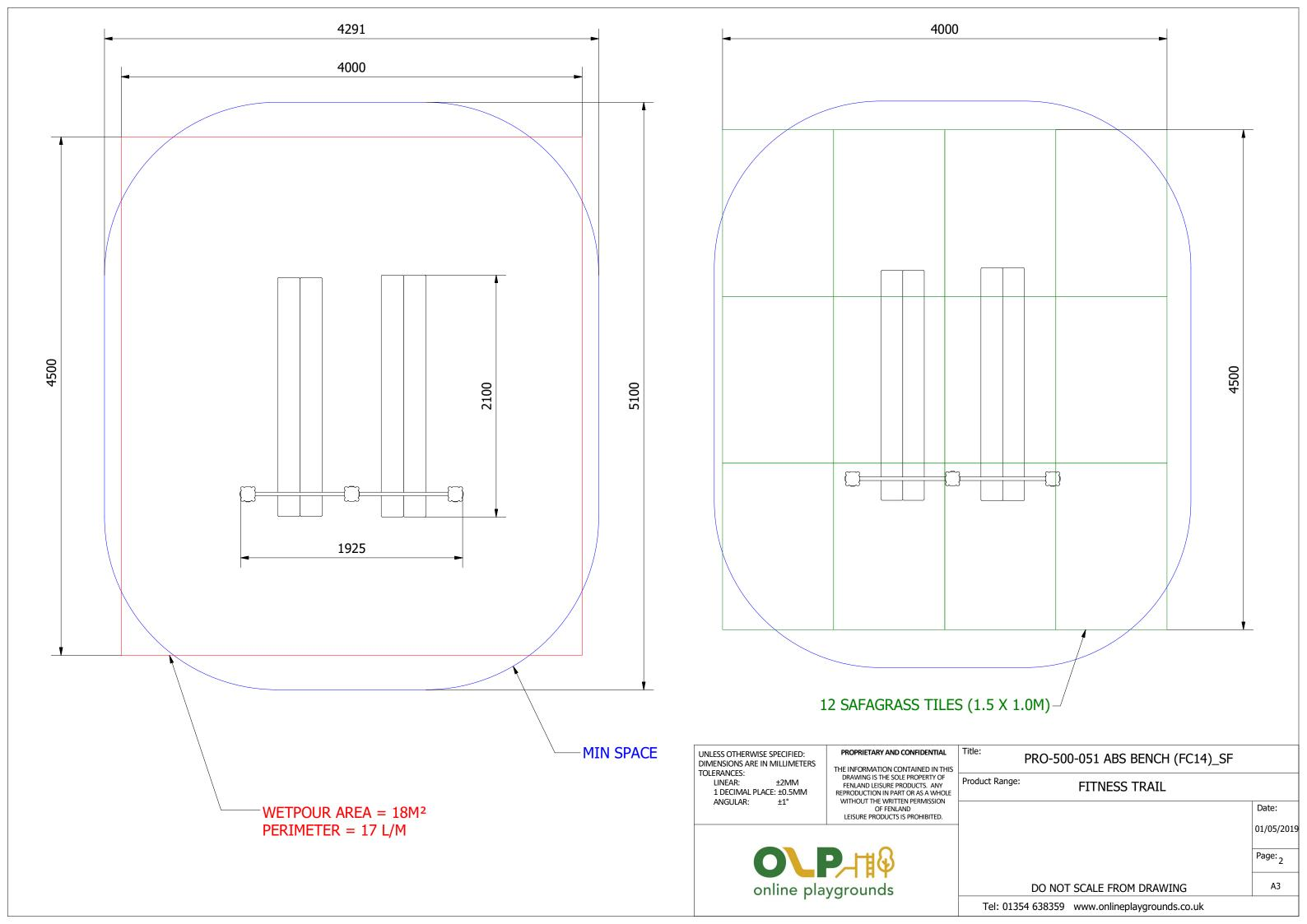
PARTS LIST							
ITEM	QTY	PART NUMBER	DESCRIPTION	STOCK NUMBER			
1	1	TB-200-342_B	750mm x 125mm SAFALOG	COMTIMSAF0001			
2	2	ТВ-200-343_В	1100mm x 125mm SAFALOG	COMTIMSAF0001			
3	3	TB-200-344	350 x 70 x 45	COMTIMSAW0007			
4	2	TB-200-345	2100 x 195 x 70	COMTIMSAW0002			
5	3	TB-200-346_B	300mm x 125mm SAFALOG	COMTIMSAF0001			
6	1	TB-200-347	350 x 195 x 70	COMTIMSAW0002			
7	2	TB-200-500	2100 x 195 x 70	COMTIMSAW0002			
8	1	MT-300-041	960 X 31.75 DIA (6063 ALU)				
9	1	MT-300-042	1860 X 31.75 DIA (6063 ALU)				
10	6	MOD-600-121 GROUND FOOT (125)	GROUND FOOT (125)	SUBSTEMIS0006			
11	20	M6 X 100 TORX WOODSCREW	100MM TORX WOODSCREW	COMA2WS6X100			
12	5	M8 X 80 TORX WASHER HEAD	80MM WASHER SCREW	COMA2WH8X80			
13	6	M12 X 140 COACH BOLT	M12 X 140 (DIN 603)	COMSTABOL140			
14	6	M12 NYLOC NUT	M12 NYLOC NUT (DIN 985)	COMA2NNM12			
15	6	M12 WASHER	M12 WASHER (DIN 125)	COMA2FWM12			
16	11	30MM BOLT COVER	30MM BLACK CAP	COMPLACAP0001			
17	4	34MM BOLT COVER	34MM CAP	COMPLACAP0003			
18	6	300 x 300 x 400	0.036M ³ CONCRETE FOUNDATION				

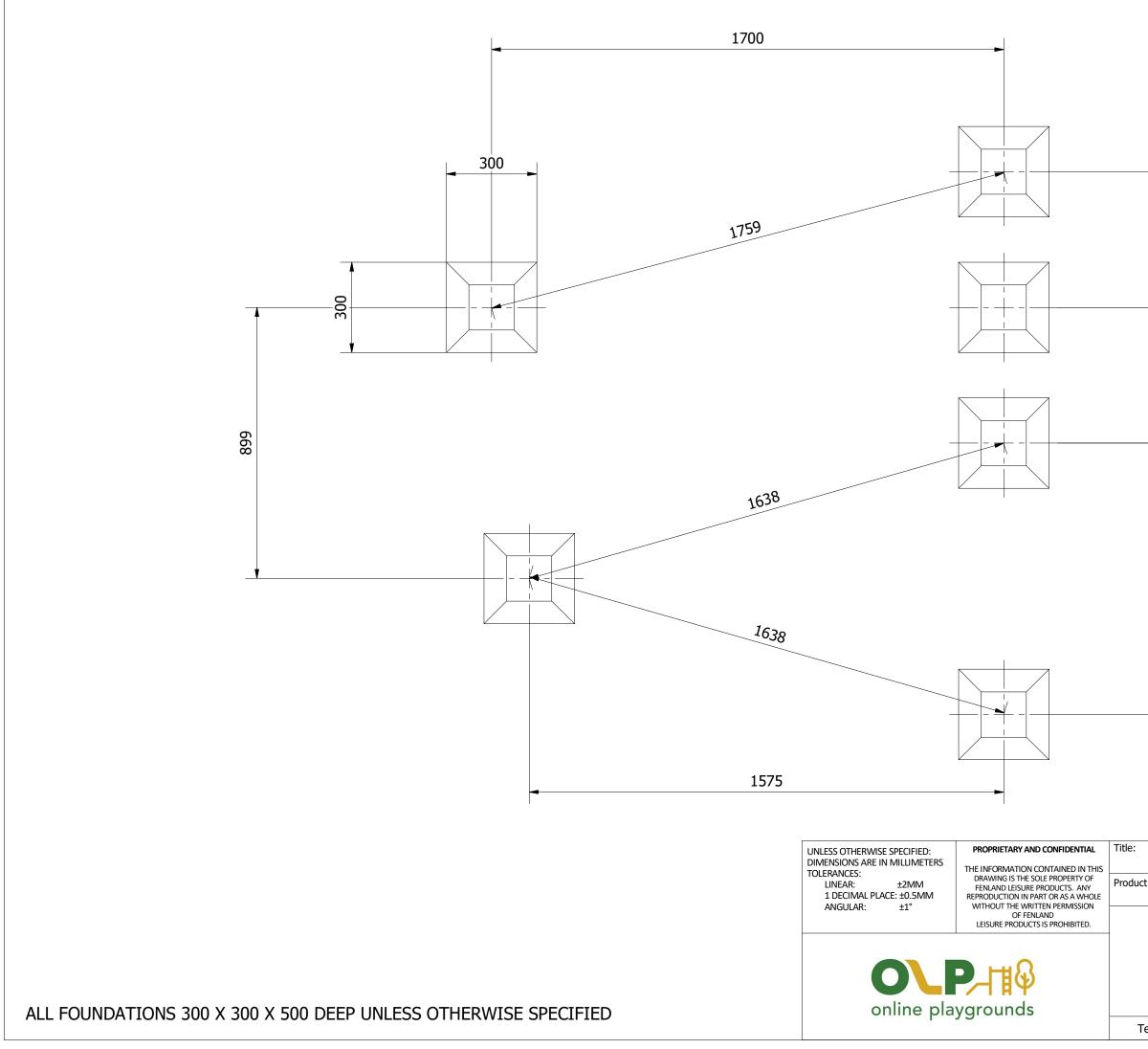
	INDICATOR SIGN							
ITEM	QTY	PART NUMBER	DESCRIPTION	STOCK NUMBER				
1	1	ТВ-200-399_В	1100 x 112mm (FC281650P)	COMTIMSAF0002				
2	1	PE-400-035	INDICATOR SIGN	COMSIGSIG0032				
3	1	MOD-600-116 GROUND FOOT	GROUND FOOT (112)	SUBSTEMIS0004				
4	4	M3 X 25 POZI PAN SCREW	25MM POZI PAN SCREW	COMHARSTA0009				
5	1	300 x 300 x 400	0.036M ³ CONCRETE FOUNDATION					



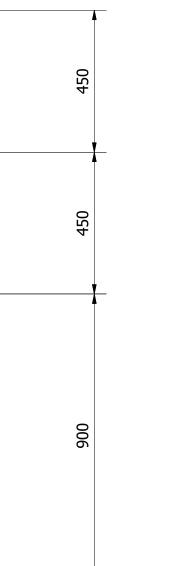


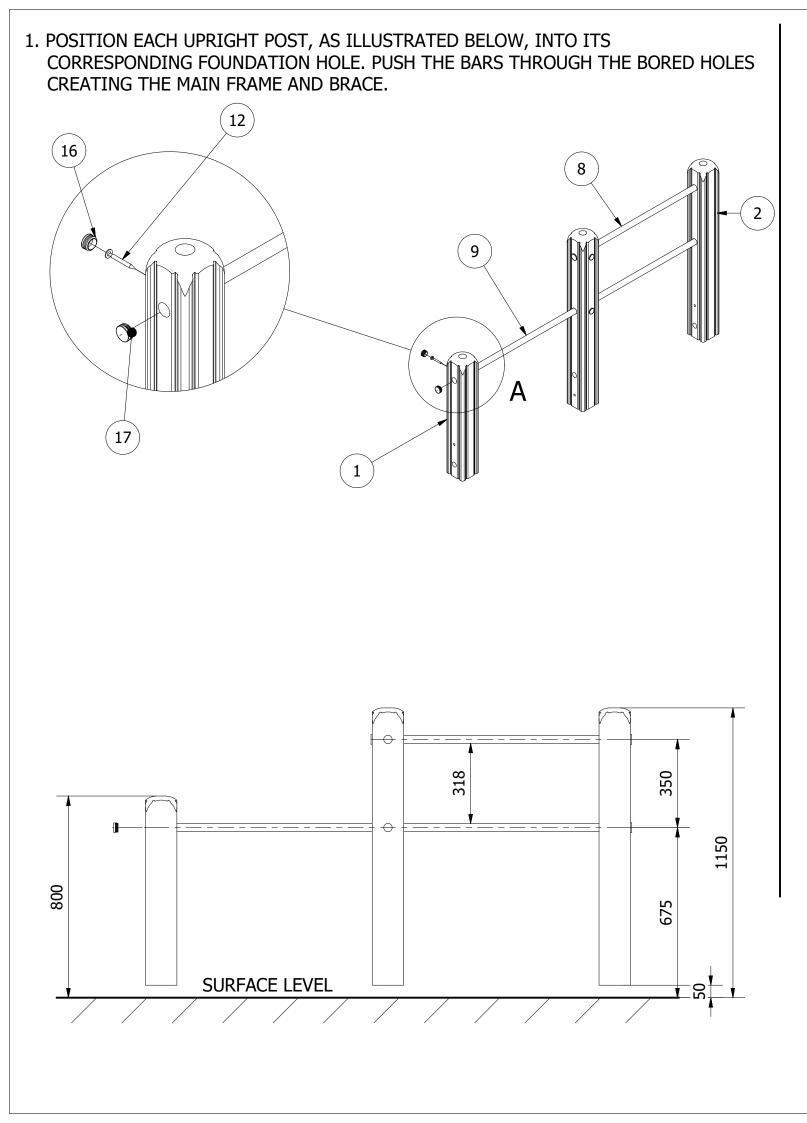


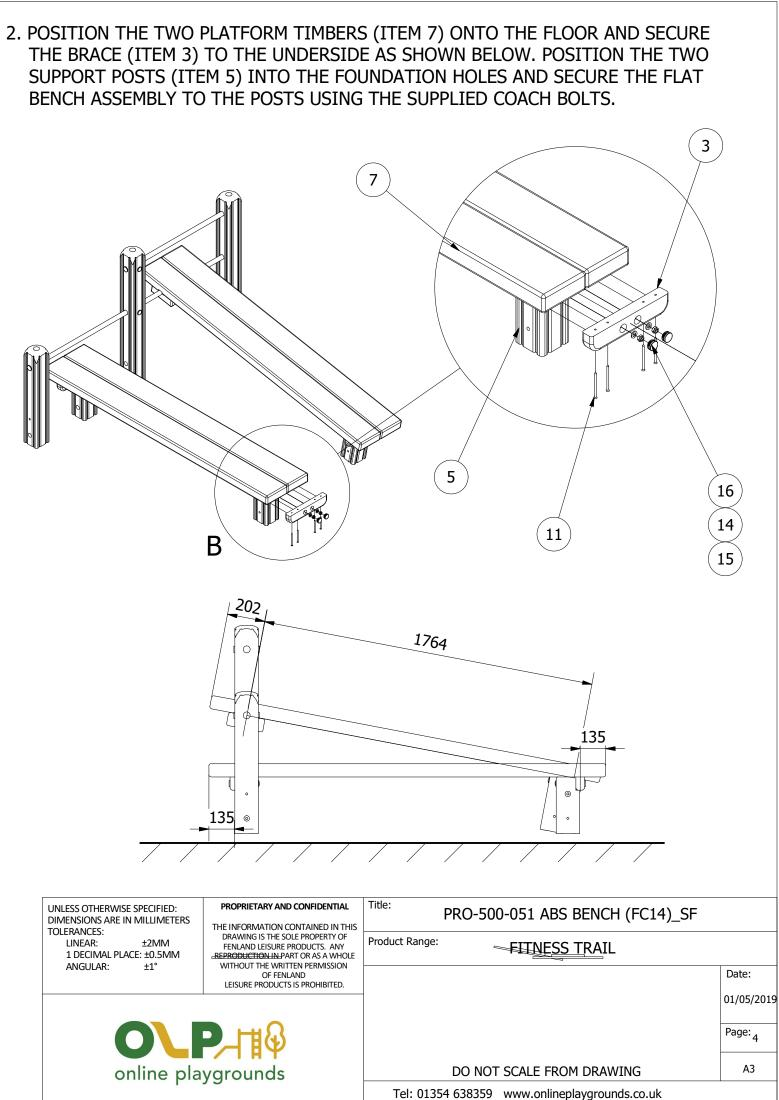


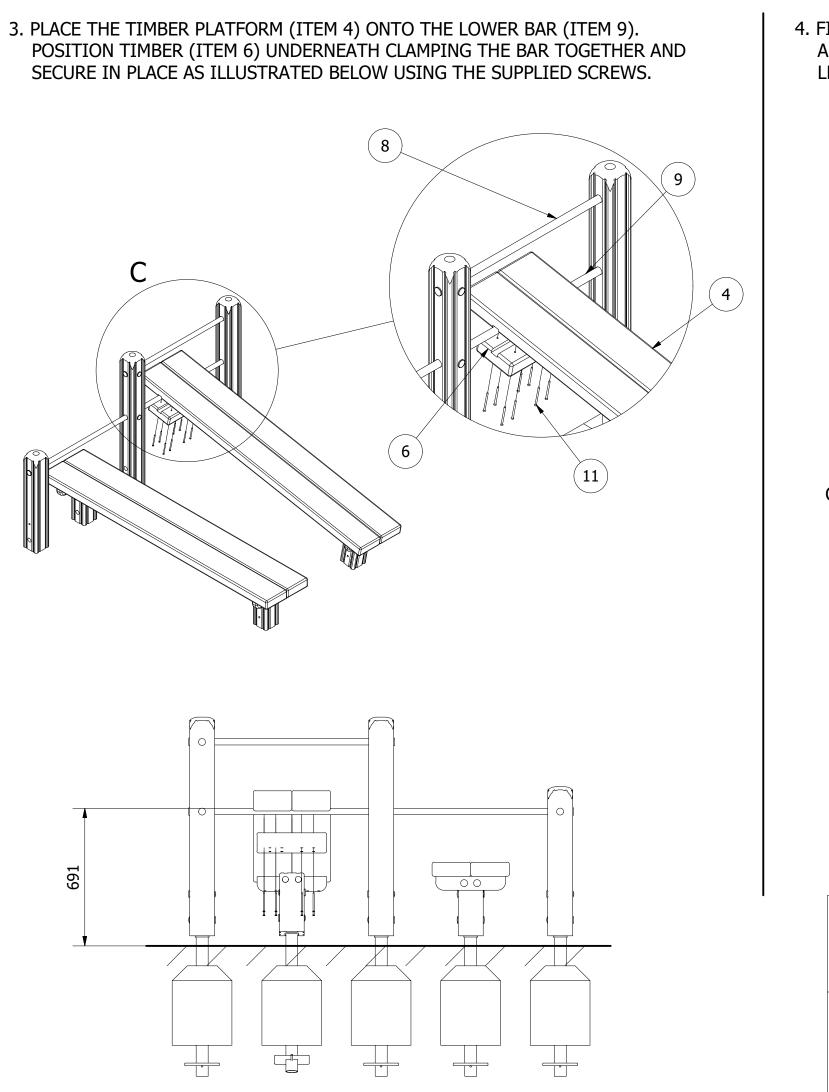


PRO-500-0	051 ABS BENCH (FC14)_SF	
t Range:	FITNESS TRAIL	
		Date:
		01/05/2019
		Page: 3
DO NOT S	CALE FROM DRAWING	A3
el: 01354 638359 w	ww.onlineplaygrounds.co.uk	

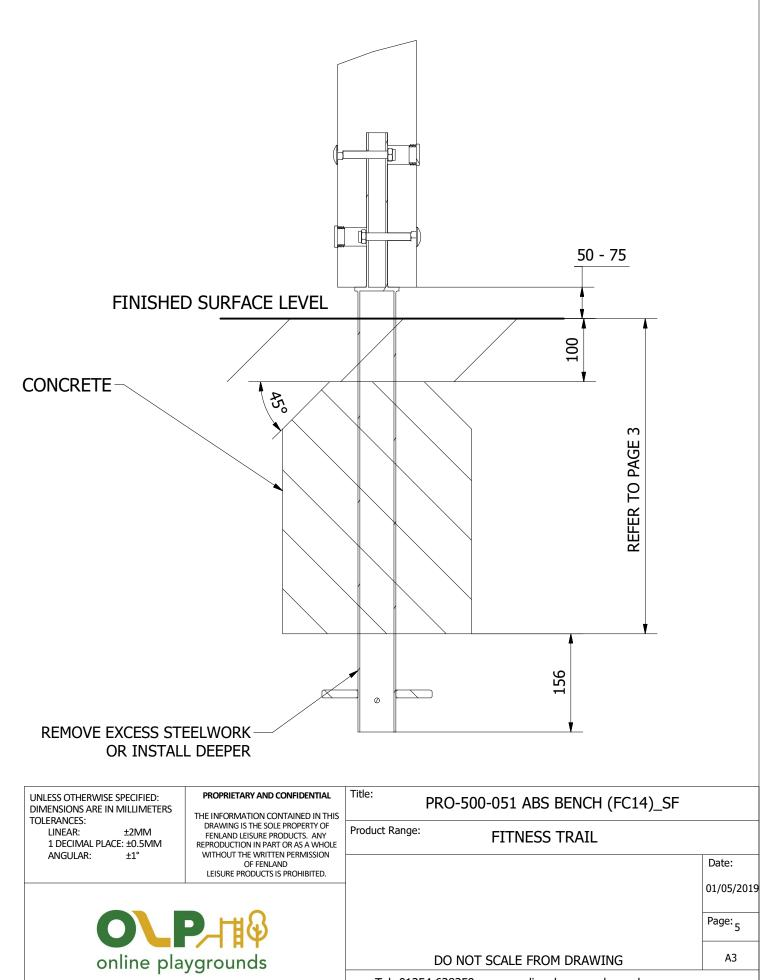








4. FINALLY, ENSURE UNIT IS LEVEL AND PLUMB, ALL FIXINGS HAVE BEEN TIGHTENED AND PROTECTIVE CAPS IN PLACE. ADD CONCRETE TO EACH FOUNDATION HOLE AND LEAVE FOR 48 HOURS



Tel: 01354 638359 www.onlineplaygrounds.co.uk