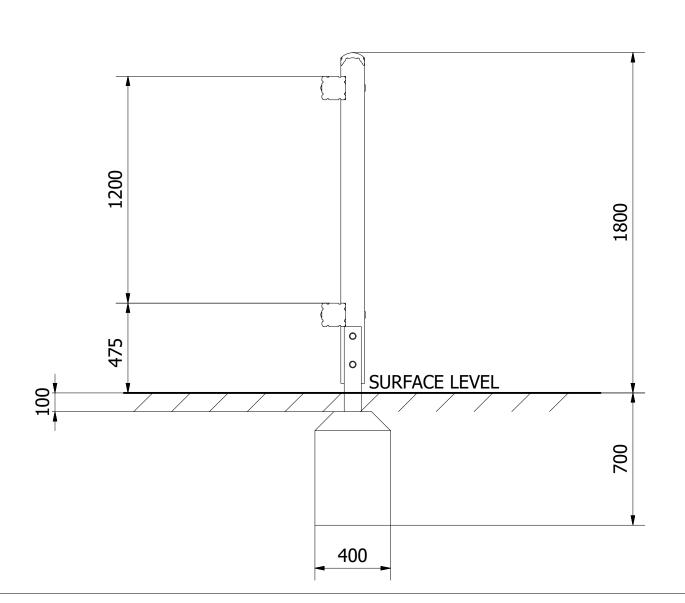
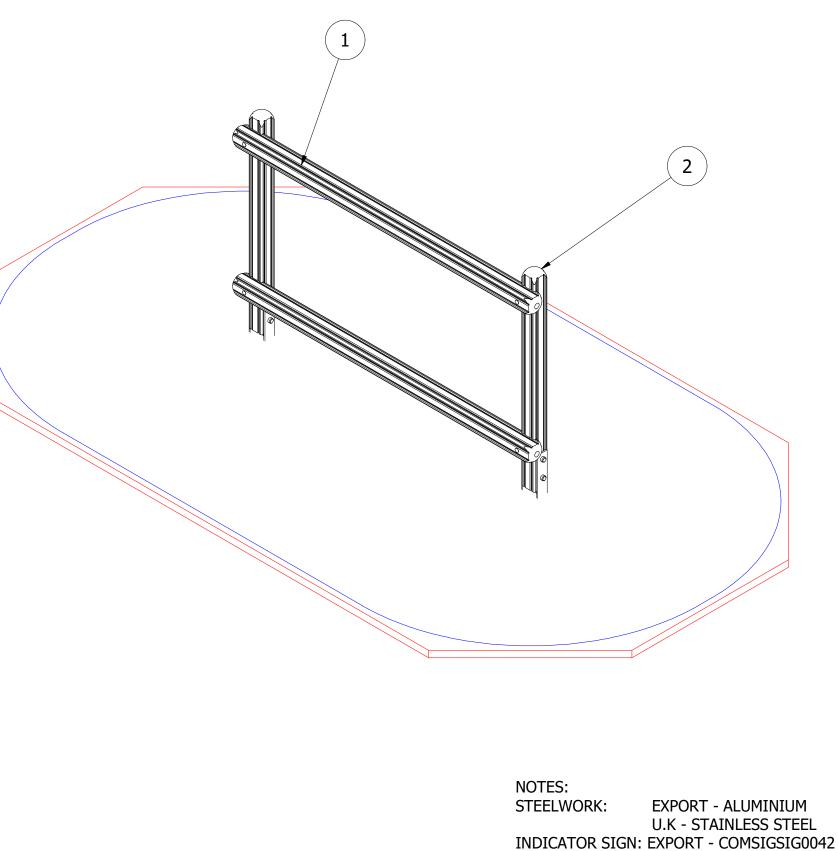
PARTS LIST			
ITEM	QTY	PART NUMBER	DESCRIPTION
1	2	TB-200-354	2800MM X 125MM SAFALOG
2	2	TB-200-732_B	1750MM X 125MM (POST INSERT)
3	2	MT-300-006	POST FOOT
4	4	M12 X 160 COACH BOLT	M12 X 160 (DIN 603)
5	4	M12 X 220 COACH BOLT	M12 X 220 (DIN 603)
6	8	M12 WASHER	M12 WASHER (DIN 125)
7	8	M12 NYLOC NUT	M12 NYLOC NUT (DIN 985)
8	4	30MM BOLT COVER	30MM BLACK CAP
9	4	2 PART CAP (BLACK)	TWO PART CAP
10	2	400 x 400 x 600	0.096M3 CONCRETE FOUNDATION

INDICATOR SIGN					
ITEM	QTY	PART NUMBER	DESCRIPTION		
2	1	PE-400-035	INDICATOR SIGN		
4	4	M3 X 25 POZI PAN SCREW	25MM POZI PAN SCREW		





Date:

31/08/2021

U.K - COMSIGSIG0032

UNLESS OTHERWISE SPECIFIED: DIMENSIONS ARE IN MILLIMETERS TOLERANCES:

LINEAR: ±2MM 1 DECIMAL PLACE: ±0.5MM ANGULAR: ±1°

PROPRIETARY AND CONFIDENTIAL

THE INFORMATION CONTAINED IN THIS DRAWING IS THE SOLE PROPERTY OF FENLAND LEISURE PRODUCTS. ANY REPRODUCTION IN PART OR AS A WHOLE WITHOUT THE WRITTEN PERMISSION OF FENLAND LEISURE PRODUCTS IS PROHIBITED.

PRO-500-176 GATE VAULT (FC34)_SF

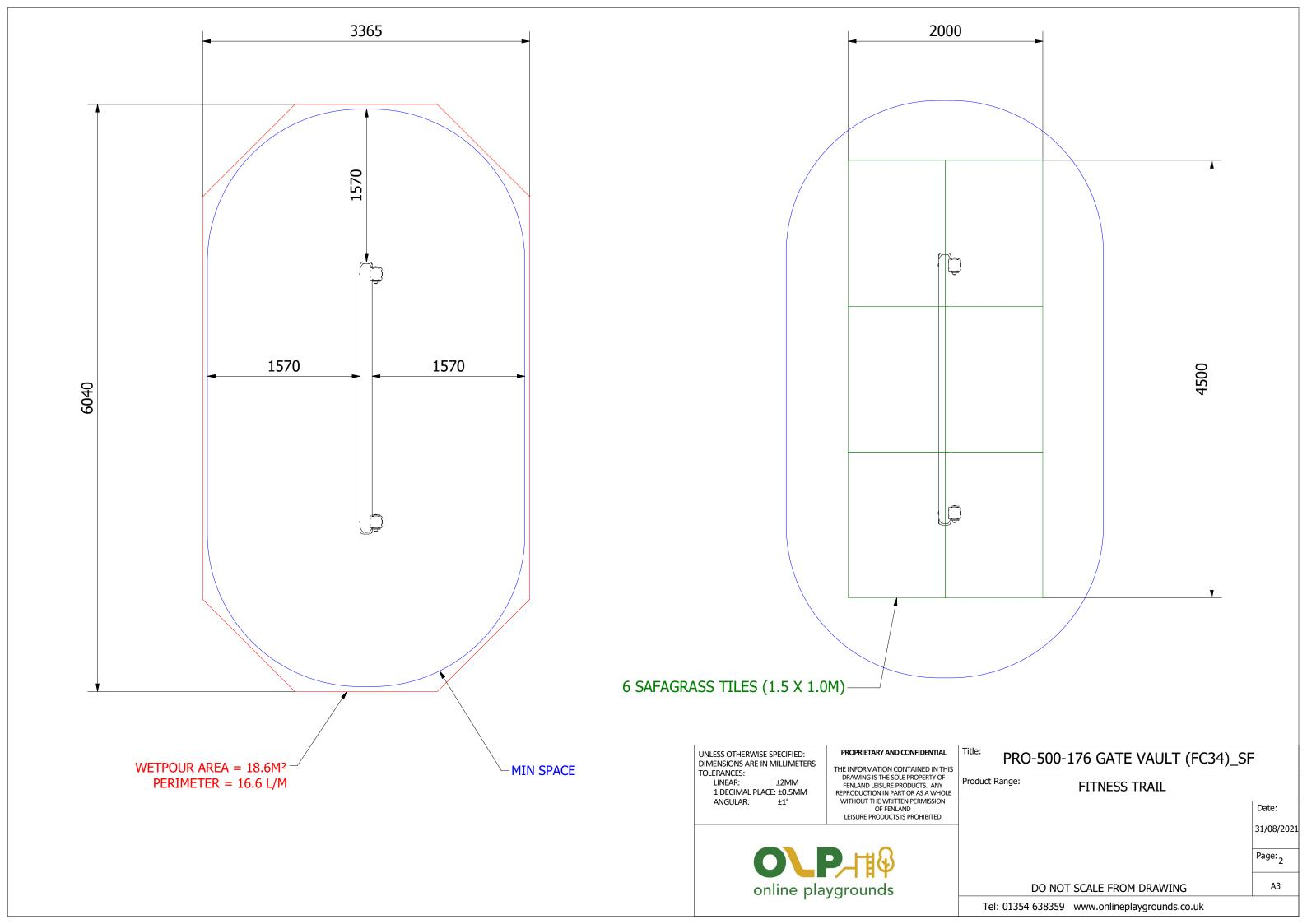
Product Range: FITNESS TRAIL

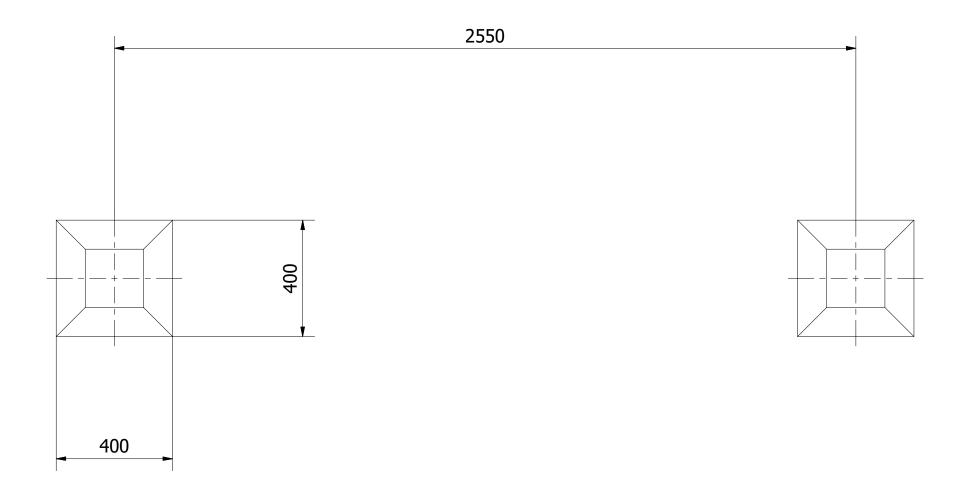
online playgrounds <1.7M FFH

Page: 1

DO NOT SCALE FROM DRAWING

Tel: 01354 638359 www.onlineplaygrounds.co.uk





UNLESS OTHERWISE SPECIFIED: DIMENSIONS ARE IN MILLIMETERS TOLERANCES:

LINEAR: ±2MM 1 DECIMAL PLACE: ±0.5MM ANGULAR: ±1°

PROPRIETARY AND CONFIDENTIAL

THE INFORMATION CONTAINED IN THIS
DRAWING IS THE SOLE PROPERTY OF
FENLAND LEISURE PRODUCTS. ANY
REPRODUCTION IN PART OR AS A WHOLE
WITHOUT THE WRITTEN PERMISSION
OF FENLAND
LEISURE PRODUCTS IS PROHIBITED.

Product Range: FITNESS TRAIL

PRO-500-176 GATE VAULT (FC34)_SF

Date:

Page: 3

А3

31/08/2021

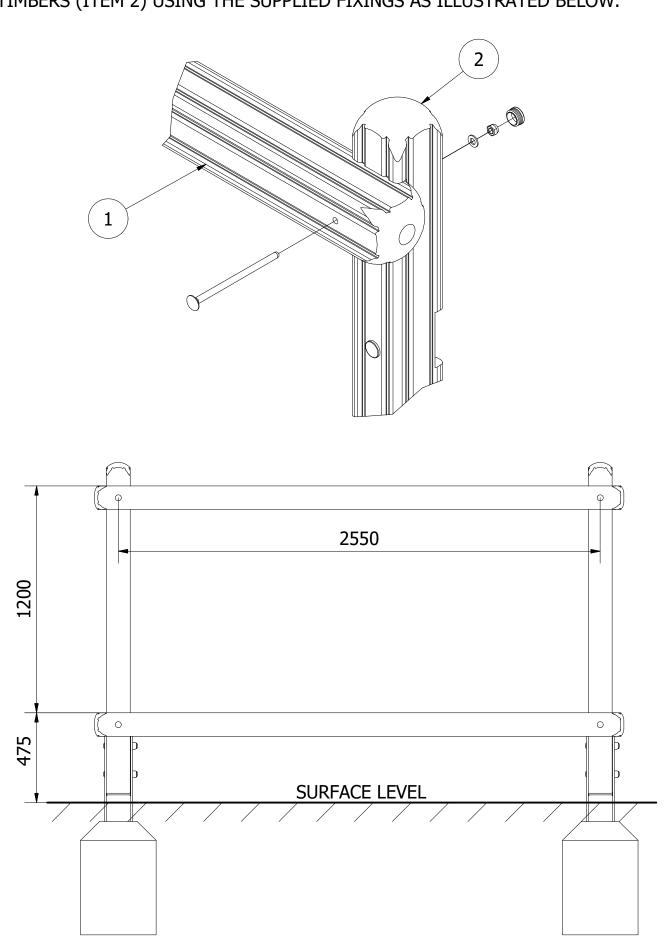


DO NOT SCALE FROM DRAWING

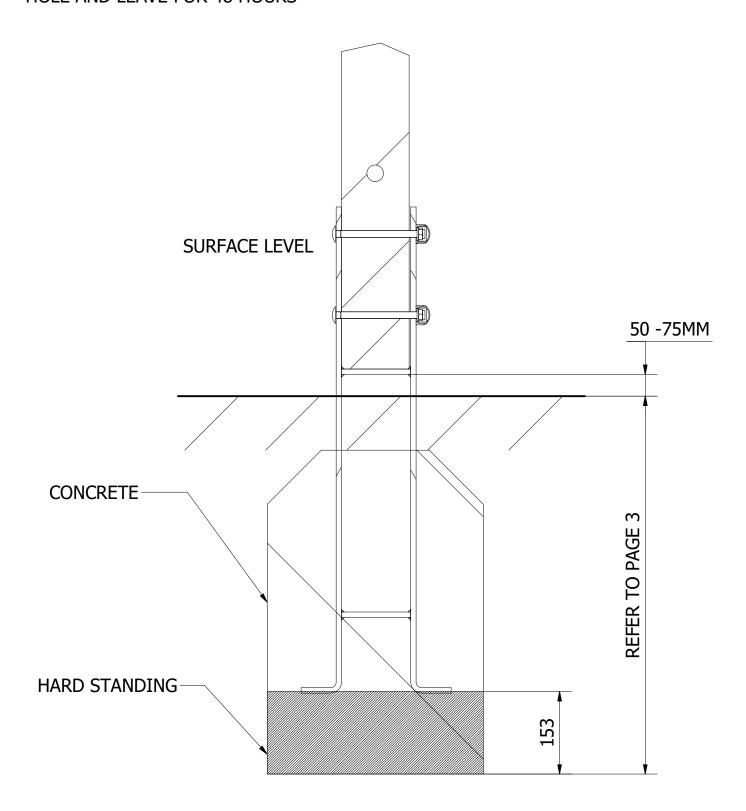
Tel: 01354 638359 www.onlineplaygrounds.co.uk

ALL FOUNDATIONS 400 X 400 X 700 DEEP UNLESS OTHERWISE SPECIFIED

- 1. POSITION THE UPRIGHT POSTS (ITEM 2) INTO THE FOUNDATION HOLES AND PROP TO KEEP VERTICAL. USE RAPID SET CONCRETE TO SECURE ONE POST INTO THE GROUND, ENSURING THE POST IS LEVEL AND PLUMB.
- 2. WITH ONE POST SET, SECURE THE HORIZONTAL BEAMS (ITEM 1) TO THE VERTICAL TIMBERS (ITEM 2) USING THE SUPPLIED FIXINGS AS ILLUSTRATED BELOW.



3. FINALLY, ENSURE THE UNIT IS LEVEL & PLUMB, ALL FIXINGS HAVE BEEN TIGHTENED AND PROTECTIVE CAPS IN PLACE. ADD CONCRETE TO THE REMAINING FOUNDATION HOLE AND LEAVE FOR 48 HOURS



UNLESS OTHERWISE SPECIFIED: DIMENSIONS ARE IN MILLIMETERS PRO-500-063 GATE CLIMB (FC8) THE INFORMATION CONTAINED IN THIS TOLERANCES: DRAWING IS THE SOLE PROPERTY OF Product Range: FENLAND LEISURE PRODUCTS. ANY REPRODUCTION IN PART OR AS A WHOLE FITNESS TRAIL 1 DECIMAL PLACE: ±0.5MM WITHOUT THE WRITTEN PERMISSION ANGULAR: OF FENLAND LEISURE PRODUCTS IS PROHIBITED 31/08/2021 Page: 4 online playgrounds DO NOT SCALE FROM DRAWING Tel: 01354 638359 www.onlineplaygrounds.co.uk